Panasonic

RESIDENTIAL AIR CONDITIONERS 2021/2022





PREMIUM INVERTER



QUALITY AIR FOR LIFE

Panasonic

- Please read the Installation Instructions carefully before installing the unit, and the Operating Instructions before using it.
- Specifications are subject to change without prior notice.
- The contents of this catalogue are accurate as of September 2021. Due to printing considerations, the actual colours may vary slightly
- from those shown.
- All graphics are provided merely for the purpose of illustrating a point.



Do not add or replace refrigerant other than the specified type. Manufacturer is not responsible for damage or deterioration in safety due to usage of other refrigerant.

Panasonic Customer Care Center

Ortigas Avenue Extension, Taytay, Rizal, 1920 Philippines Hotline : (02)8-706-7603 PLDT Toll Free : 1800-10-7262782 GLOBE Toll Free : 1800-82-934357 Email : pmpc_csdcic@ph.panasonic.com SMS (Text only) : TYPE Panasonic<space>message and send to Globe/TM subscribers : 21584703 SMART, SUN, TNT subscribers : 225654703 Fax : (02)8-706-7612 Facebook : Panasonic Philippines Official Website : https://www.panasonic.com/ph

Authorised Dealer



Panasonic Heating & Cooling Solutions Global site : aircon.panasonic.com

PRO Club : panasonicproclub.global

💽 Panasonic HVAC Global



A Better Life, A Better World







QUALITY AIR FOR LIFE



Quality air has been a prime concern of many in today's world. While we spend most of our time indoors, we often take the perception that indoor air is cleaner than the outside air.

Panasonic is committed to advance frontiers through air quality improvement with "Quality Air For Life" initiatives and bring a great range of air solutions to mitigate indoor air concerns. Quality Air For Life solutions aim to deliver comfortable, clean air and clean energy solutions through four different enabling technologies: Air Purification, Air Conditioning, Air Connectivity and Air Ventilation.

Quality Air Solutions at Home

Panasonic offers a wide range of air conditioning solutions to purify and cool indoor spaces for comfort with energy efficiency for a lesser environmental impact. Connect with the Panasonic Comfort Cloud App that keeps you in touch with your home air conditioner remotely while you're away from home.

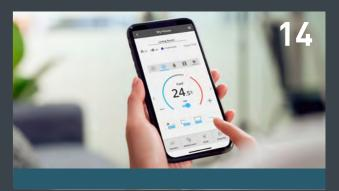


AIR PURIFICATION Purifies air and surfaces 24 hours a day



AIR CONDITIONING Comfortable cool air for you and your family

EASY INSTALLATION AND SERVICING	30
SPECIFICATIONS OF DELUXE INVERTER	36
SPECIFICATIONS OF STANDARD NON-INVERTER	42
WINDOW AIR CONDITIONER'S FEATURES	48
TOTAL QUALITY AIR SOLUTIONS	52
TECHNICAL EXPLANATION (nanoe™ X & nanoe-G)	56
MODEL LINE-UP	68



AIR CONNECTIVITY Stay connected and in control anywhere, anytime



AIR EFFICIENCY Eco-friendly and cost saving technologies for a sustainable living

SPECIFICATIONS OF PREMIUM INVERTER	32
SPECIFICATIONS OF STANDARD INVERTER	38
SPECIFICATIONS OF INVERTER MULTI-SPLIT	46
SPECIFICATIONS OF WINDOW AIR CONDITIONER	50
nanoe [™] WORLD	54
FEATURES COMPARISON & EXPLANATION	66

Stay Safe Indoors with 24-Hour nance[™] X Air Protection

nance \mathbb{M} X technology with the benefits of hydroxyl radicals can effectively inhibit adhered and airborne pollutants. and reduce odours. You can switch ON nance[™] X mode with the air conditioning operation ON or OFF to actively clean your air when you are at home or operate independently when you are away from home.

nance[™] X mode operates on low energy consumption and requires no maintenance – thanks to the titanium-made nanoe[™] X device. nanoe[™] X keeps you and your family safe indoors with 24-hour active air protection.



Switch nance[™] X mode ON to inhibit pollutants and deodorise while you're away. *Energy consumption may vary depending on models.

Smartify Your Air Conditioner Anytime, Anywhere

Take control of single or multiple air conditioning units wherever you are. Purify your home with the Panasonic Comfort Cloud App on your mobile device on-the-move.



Switch on nanoe[™] X mode without cooling while away from home.



24-HOUR PR TECTION

with nanoe[™] X + Comfort Cloud

Your health starts with you at home from the outside world. nance[™] X with hydroxyl radicals contained in water helps families to ensure constantly clean and safe indoor environments by inhibiting bacteria, viruses, mould and other pollutants while deodorising for clean and fresh air.

Choose Panasonic air conditioners equipped with nanoe[™] X and stay connected by downloading the Panasonic Comfort Cloud App* to manage your air conditioners with one device.



(1.0HP-2.5HP). Built-in Wireless LAN is only available for PREMIUM INVERTER (1.0HP-2.5HP).

Provides a cleaner and comfortable space for you and your loved ones.

Convenience to monitor and manage the air conditioners with one mobile device

¹The nance[™] X mode can be run independently from cooling mode, and needs to be ON for the 24-hour air purification to function

Activate nanoe[™] X All Day Long


Making your home a safe place to be. nanoe[™] X works at all hours of the day to bring you pleasant mornings and comfortable nights. Giving you a peace of mind, in the comfort of your own home.

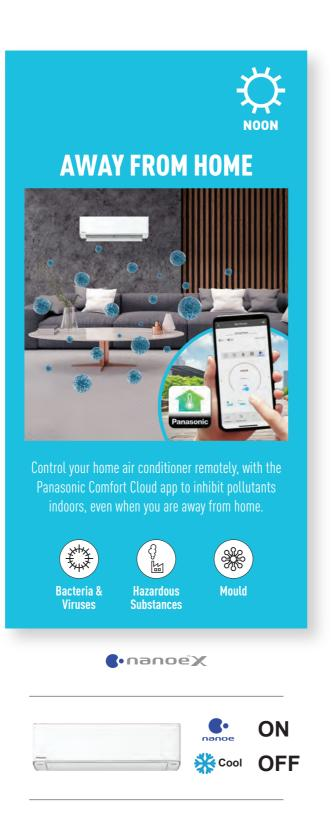


WAKE UP REFRESHED



Kick start the day at breakfast with quality air that refreshes and energises your morning.









FAMILY EVENING MOMENTS



Return home to cooling and refreshing air as the air conditioner cools your home and nanoe™ X inhibits pollutants at the same time.

:





Pollen I

Bacteria & Viruses







PRECIOUS NIGHT SLEEP



Enjoy a good night's sleep while nanoe[™] X keeps your air clean and safe throughout the night. nanoe[™] X also helps to moisturise skin and hair for a refreshing morning the next day.






Bacteria & Viruses



Cool + Conancex




nanoe[™] X, Technology with the Benefits of Hydroxyl Radicals

Known as nature's detergent, hydroxyl radicals (also known as OH radicals) are natural reactive molecules looking to react with other elements such as hydrogen. This reaction enables hydroxyl radicals to inhibit the growth of pollutants.

Panasonic's nanoe[™] X technology brings these benefits to the comfort of your home to purify surfaces, soft furnishings and the indoor environment for a pleasant and comfortable living space.

How the nanoe[™] X device generates hydroxyl radicals contained in water?



1 Atomised electrode produces condensation.



2 Electrical discharge is applied to the water.



Hydroxyl radicals contained in water are generated and released to the room.

Uniqueness of nanoe[™] X



nanoe[™] X produces 9.6 trillion hydroxyl radicals per second* Large amounts of hydroxyl radicals contained in nanoe™ X lead to outstanding effects in inhibiting pollutants.

> *nanoe X Generator Mark 2 generates 9.6 trillion hydroxyl radicals per second (Applicable to PREMIUM INVERTER 1.0HP-2.5HP). nanoe X Generator Mark 1 generates 4.8 trillion hydroxyl radicals per second (Applicable to DELUXE INVERTER).

Fills Space Actively



nanoe[™] X actively fills the entire room and goes beyond the filter to inhibit adhered and airborne pollutants.



Sized smaller than a steam droplet, nanoe[™] X penetrates deeply into cloth fabrics to inhibit and deodorise effectively.

Asthma and Allergy Friendly



nanoe[™] X is approved by Sensitive Choice, which helps consumers worldwide live better with asthma and allergies.

Sensitive Choice is a community service program that aims to educate people about the importance of managing their asthma and allergies. Developed by the National Asthma Council Australia in 2006, the program also encourages companies to produce products and services that are more asthma and allergy aware.

Panasonic and Sensitive Choice have partnered to introduce the nanoeTM X to the Asian market. Purifying your air 24 hours, the nanoeTM X feature can function independently or concurrently with your air conditioner. This market leading Air Sterilisation technology works towards the inhibition of bacteria, viruses, allergens, pollens and mould within your indoor environment, whilst deodorising, keeping your home or office fresh and clean. Panasonic & Sensitive Choice are committed to bring you Quality Air, for Life.



nance ``X technology creates hydroxyl radicals contained in water, enhancing their lifespan from less than a second to more than 600 seconds (10 mins) to spread across long distances.



No maintenance, no replacement required. nanoe[™] X is a titanium-made atomised electrode that does not require maintenance.

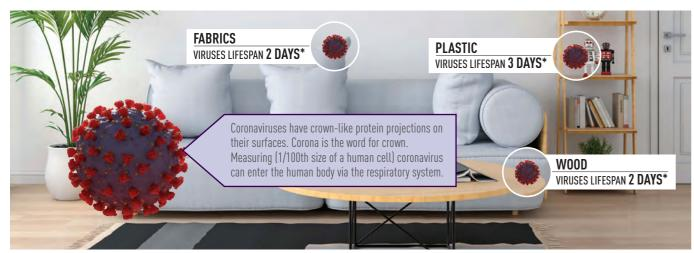


The safety of nance[™] X has been tested in labs and institutions.









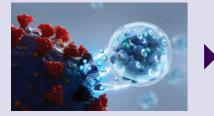
*Virus Lifespan: https://www.businessinsider.com/coronavirus-lifespan-on-surfaces-graphic-2020-3

Effective in Inhibiting Novel Coronavirus

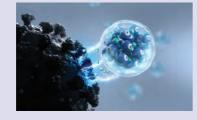
COVID-19 pandemic triggered by the Novel Coronavirus (SARS-CoV-2) has brought social distancing and constant sanitisation as the new normal in our daily lives. nanoe[™] X enables you to engage in more proactive activities through active purification to inhibit coronavirus around the clock.

Inhibiting SARS-CoV-2 with nanoe[™] X

nanoe[™] X with hydroxyl radicals contained in water denatures the envelope's lipids and protein of viruses and inhibits it.



nanoe[™] X reaches SARS-CoV-2.



Hydroxyl radicals inside the nanoe[™] X 2 remove hydrogen from the virus protein in the envelope



SARS-CoV-2 is inhibited, transforming 3 the hydroxyl radicals into stable water molecules.

The Power of nanoe[™] X

Featuring a long lasting lifespan and huge amounts of hydroxyl radicals contained in water, nanoe[™] X has the ability to travel for widespread coverage, especially in large spaces of 54m³ to inhibit airborne and surface pollutants throughout the area.

nanoe[™] X Concentration Simulation

nance[™] X concentration has been simulated in a 54m³ (4m x 5m x 2.7m) room to fill for a duration of 30 mins. The bluer the colour, the higher the nance[™] X concentration.









Entire room is filled

Test Results: Novel Coronavirus Activity Inhibited

[%]

Overview

The objective of this test was to determine if nanoe[™] X inhibits the activity of the SARS-CoV-2 virus. Gauze saturated with SARS-CoV-2 virus solution was exposed to a generator of nance[™] X from a distance of 15cm in a 45L box for 2 hours. Over 99.99% of the activity of the SARS-CoV-2 virus was inhibited

Details

(1) Testing organisation: TEXCELL (France) (2) Test subject: novel coronavirus (SARS-CoV-2) (3) Test volume: 45L enclosed box (400 mm × 350 mm × 350 mm) (4) Exposure time: 2 hours (5) Exposure distance: 15cm

Test of a generator of nanoe[™] X Test results: SARS-CoV-2 Concerv. nanoe[™] X device Inhibitio

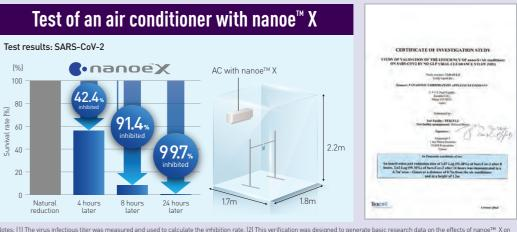
100 - 06 ^{__} 99.99 40 Natural reduction 2 hours late

Overview

The objective of this test was to determine if nanoe™ X inhibits the activity of the SARS-CoV-2 virus. Gauze saturated with SARS-CoV-2 virus solution was exposed to an air conditioner with nanoe™ X from a distance of 0.7 m in a 6.7 m³ room for 8 hours. Over 91% of the activity of the SARS-CoV-2 virus was inhibited.

Details

(1) Testing organisation: Texcell (France) (2) Test subject: novel coronavirus (SARS-CoV-2) (3) Test volume: 6.7 m³ room (1.7 m x 1.8 m x 2.2 m) (4) Exposure time: 8 hours

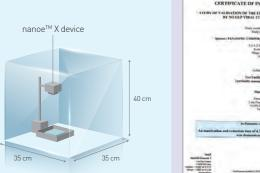


The Development of nanoe[™] X Generators

Enhancing the effectiveness of hydroxyl radicals contained in water through every new and improved nance[™] X generator.




*Photograph is for illustrative purposes.





Notes: [1] The virus infectious titer was measured and used to calculate the inhibition rate. [2] This verification was designed to generate basic research data on the effects of nanceTM X or the novel coronavirus in laboratory conditions. It was not designed to evaluate product performance.

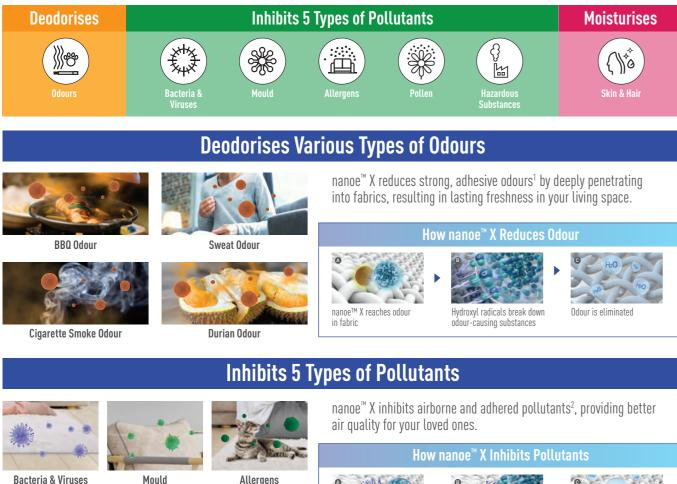
Notes: [1] The virus infectious titer was measured and used to calculate the inhibition rate. [2] This verification was designed to ge the novel coronavirus in laboratory conditions. Actual effects will vary depending on the environment and usage of the product. research data on the effects of nanoe™ X or



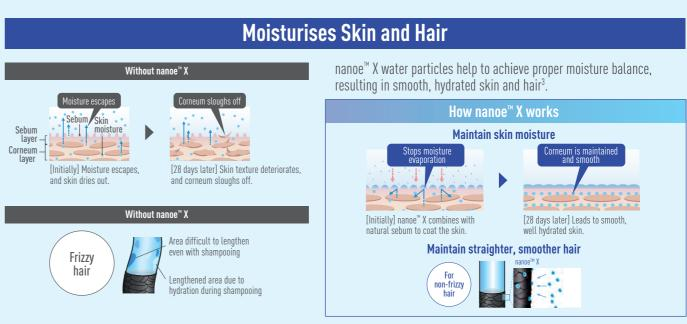


7 Effects of nanoe[™] X

nanoe[™] X technology effectively inhibits 5 types of pollutants, deodorises and moisturises with the benefits of hydroxyl radicals contained in water.



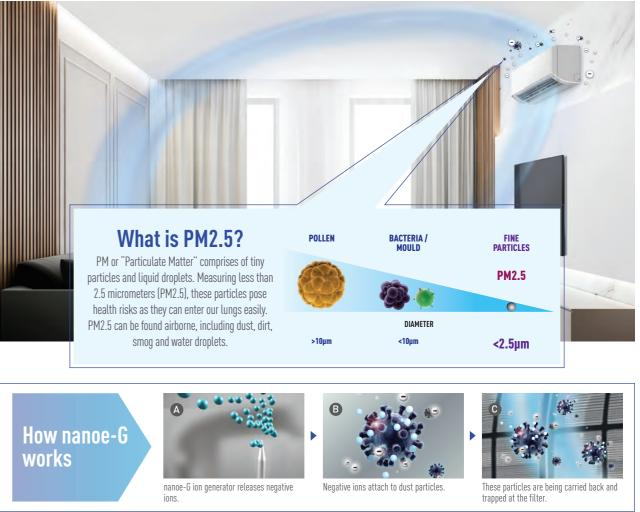
in fabrics




•nanoe-g

Effective in removing 99% of dust particles⁴, nanoe-G releases negative ions to capture dust particles sized as small as PM2.5, carrying them back to the filter to provide a clean and pristine living space.

Dust Removal (PM2.5)











Hazardous Substances



Pollen



nanoe[™] X reaches pollutants Hydroxyl radicals take hydrogen away from nollutants

hydrogen to inhibit the



Hydroxyl radicals transform activity of pollutants



Manage at Ease Using Panasonic Comfort Cloud App

Bringing simplicity and convenience to your fingertips, Panasonic Comfort Cloud application gives you complete control of your air conditioning units anytime, anywhere.

The Panasonic Comfort Cloud application enables your mobile device to act as a remote controller, synchronising with your air conditioner in a matter of seconds. Perfect for multiple air conditioning units in single and multiple locations.



Easy connectivity to Panasonic Comfort Cloud and removes the need to purchase and install network adaptor

Optional network adaptor is required



SMART CONTROL

Control Multiple Air Conditioners in Single/Multiple Locations



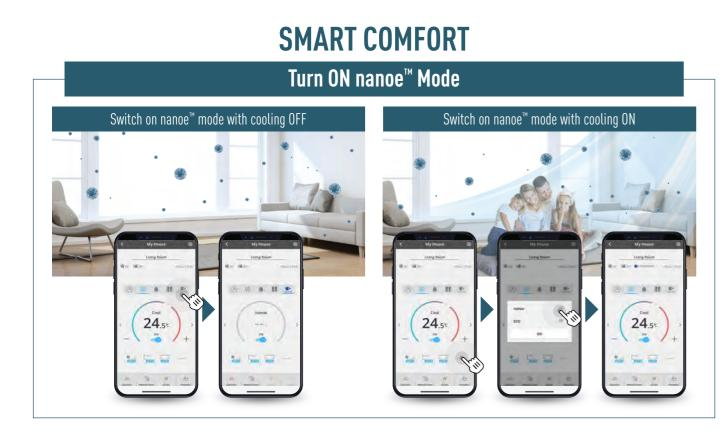






Monitor and control single and multiple air conditioners at one or more locations simultaneously anytime, anywhere with the Panasonic Comfort Cloud App. Switch ON or OFF all air conditioners at a single location also available at your convenience.





Switching Air Conditioner Mode







Activate iAUTO-X to enjoy rapid cooling on a hot day.



Enjoy comfortable cooling by adjusting the fan speed, air swing (up & down) or (left & right).

*Functions availability may vary depending on models.

SMART EFFICIENCY

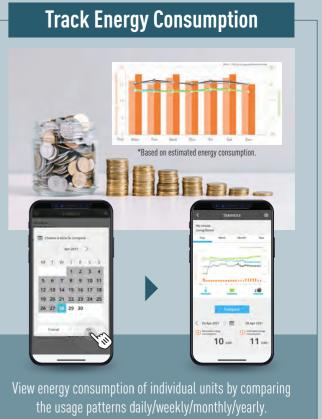


Schedule nanoe™ X with cooling ON or OFF and pre-cool your house for you to enjoy clean air and comfortable cooling.

SMART ASSIST

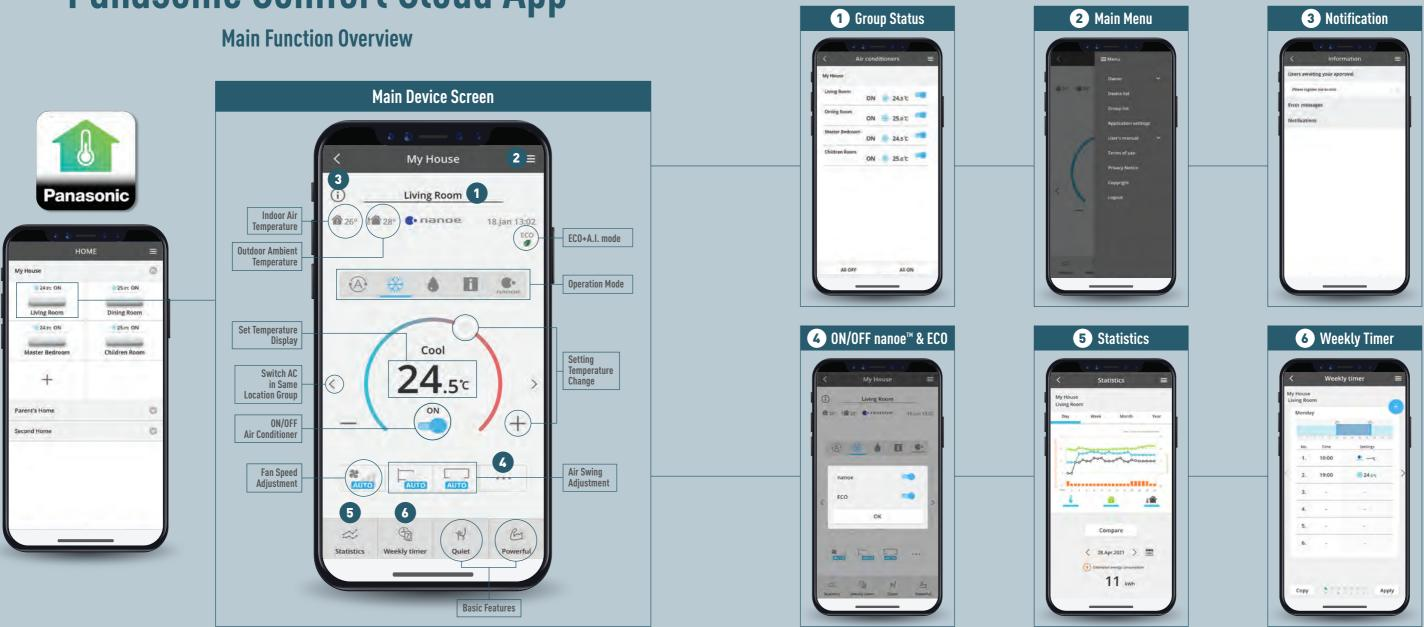


Identify errors by checking error notifications to inform your technician to repair your air conditioner quickly.






Panasonic Comfort Cloud App



Requirements for Connecting with Panasonic **Comfort Cloud App**









Problems Caused by High Humidity

A high relative humidity even with a low temperature may increase the risk of heat stroke. Causing discomfort and irregular sleep cycles.



Humidity Sensor Optimises An Ideal Sleeping Environment

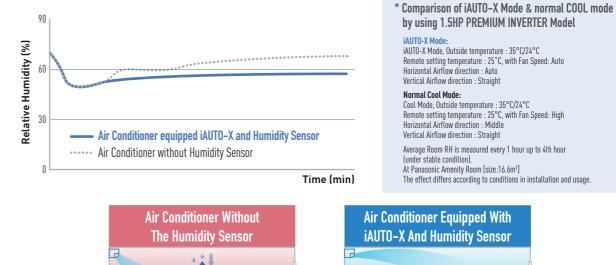
Panasonic's new iAUTO-X with the Humidity Sensor constantly monitors and adjusts relative humidity levels to below 60% for an optimal sleeping environment, so you can enjoy better sleep with comfortable cooling.





How Humidity Control Works

The new iAUTO-X with the Humidity Sensor constantly monitors and adjusts relative humidity to below 60% according to different environments with the set temperature that ensures a balanced cooling sensation throughout by reducing heat for optimal cooling.



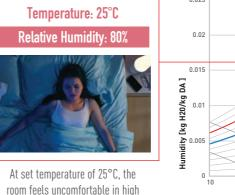


Without the humidity sensor, relative humidity increases in the room during stable operation causing uncomfortable sleeping environments.

Balancing Temperature and Humidity for Comfort

With lower humidity at the same temperature, the room will feel more comfortable and cooler compared to higher humidity.

Comfort Zone Based on Temperature vs Humidity

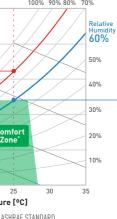


humidity.

Temperature [°C] Comfort zone defined by ASHRAE STANDARD

The humidity sensor automatically controls relative humidity below 60% to remain stable and comfortable durina bedtime


 \odot



*ANSI/ASHRAE Standard 55-2010



At set temperature of 25°C, the room feels more comfortable when the relative humidity is below 60%.



15 Meters Long Air Distance with The Improved New AEROWINGS'

Evolving to provide fast and cooling comfort, the New AEROWINGS incorporates two independently controlled flaps to cool the room in the shortest time possible with a bigger cross flow fan (105mm) and flap (103mm), improving the ability to lift air speed efficiently.



¹Applicable to PREMIUM INVERTER (1.0HP-2.5HP) only. ²Compared to previous PREMIUM model (1.5HP)



Shower Cooling Shower airflow spreads fast, cool and concentrated air across room and to the wall, then showers down gently.

New AEROWINGS	Previous AEROWINGS
1 0	warme and cooler air further up to 15 meters and he ceiling to avoid direct and over cooling

Efficient Airflow with Location Information Setting

Store and set the location of your installed air conditioner unit using the remote controller. Based on location information, airflow will be automatically optimised, sending airflow to the centre of the room. This gives more flexible installation options and efficient cooling enjoyment to its full potential with location information setting.

With location information Air flows at the centre to cool evenly.



Without location information Air flows unevenly, reducing

cooling efficiency.

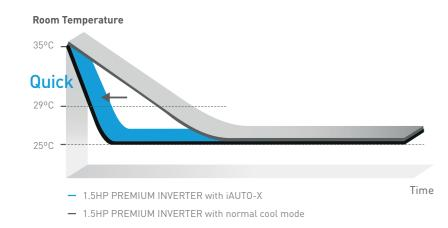







Faster Cooling with iAUTO-X[†]

iAUTO-X provides stronger and faster cooling through the use of Panasonic Thermal Enhancement Technology (P-TECh) enabling the compressor to achieve maximum frequency quickly from start-up. With the new iAUTO-X function, you can reactivate iAUTO-X for faster cooling even after reaching stable temperatures.





cooler 🔺 Concentrated airflow cools instantly. Room is evenly cooled.



warmer Cool air blows downwards and cools the room at a slow pace, resulting in uneven cooling.



* Comparison of iAUTO-X Mode & normal COOL mode by using 1.5HP PREMIUM INVERTER Model

iAUTO-X Mode

IAUTO-X Mode, Dutside temperature : 35°C/24°C Remote setting temperature : 25°C, with Fan Speed: Auto Horizontal Airflow direction : Auto Vertical Airflow direction : Straight

Normal Mode: Cool Mode, Outside temperature : 35°C/24°C Remote setting temperature : 25°C, with Fan Speed: High Horizontal Airflow direction : Middle Vertical Airflow direction : Straight


Total time needed to cool down the room from 35°C to 29°C is measured. At Panasonic Amenity Room [size:16.6m²] The effect differs according to conditions in installation and usage.

Automatic Fan Speed

iAUTO-X automatically switches fan speed to medium fan speed, high fan speed and super high fan speed depending on the temperature difference between the room and set temperature.



æ TEMP





Arriving home from a hot day outside



Reactivate iAUTO-X for you and your family to enjoy instant cooling again!

24

Uniqueness of iAUTO-X[†]


Flap Movement

After reaching the set temperature, the flap moves upwards automatically to perform shower cooling for an even cooling sensation at the set temperature avoiding direct cooling towards the body.





Reactivate faster cooling with a second press of the iAUTO-X button!





Better Living, Together with Eco-Friendly Technologies

Panasonic's Air Efficiency provides a sustainable living environment with technologies that reduce carbon emissions into the Earth's atmosphere while saving costs on the use of electricity, providing an eco-friendly solution for you and the environment.

Enjoy intelligent cooling with eco-friendly features such as reduced power usage, adjusted cooling power and efficient energy usage for better savings and energy consumption that's good for both you and the environment.



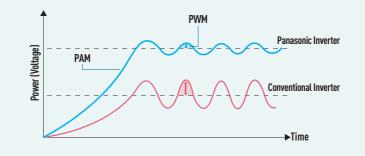


Powerful Performance with Efficiency

Panasonic's Inverter reduces power consumption by varying the speed of the compressor according to the temperature changes with the aim of minimising the temperature fluctuations so you can enjoy consistent cooling comfort.

Quick Cooling and Constant Comfort

PAM (Pulse Amplitude Modulation) increases the power output to accelerate compressor speed at start up for quick cooling and PWM (Pulse Width Modulated Wave) stabilises the set temperature without wasting energy, offering constant comfort.



Benefits of Panasonic Inverter Technology

The energy-saving abilities of Inverters provide a host of benefits for your comfort, including fast cooling upon start-up, constantly maintaining a set temperature, a wider power output range and reduced noise levels.







Reasons to Choose Panasonic Inverter Air-Conditioner



Save on Your Electricity Bill Panasonic inverter air conditioner prevents overcooling or overheating regardless of room size or condition



Air Efficiency









Stay Cool Throughout the Day A wide power output range for inverter air conditioner models provides a balanced comfort regardless of temperature fluctuations caused by the occupancy level or heat-generating appliances.



Cut Down on Waiting Time With powerful and quick start-up, you no longer have to wait to experience refreshing comfort.



An Environmental-Friendly Refrigerant

R32 refrigerant is an excellent heat transfer medium which leads to greater energy and cost-effectiveness. It also has low global warming potential, hence it's friendlier to the environment.



ECO FRIENDLY

R32 has higher cooling capacity thereby increases heat transfer efficiency.

It consumes **less energy**, helping you to save on electricity costs.

R32 has **Zero impact** on the ozone layer, therefore it's environment friendly.

Refrigerant Properties of R32, R410A and R22

	R32	R410A	R22
Composition	Single Component	2 Components	Single Component
Chemical Formula	CH2F2	CH2F2 / CHF2CF3	CHCLF2
Boiling Point (°C)	-51.7	-51.5	-40.8
Ozone Depletion Potential (ODP)	0	0	0.055
Global Warming Potential (GWP)	675	2090	1810
Pressure	1.6 x	1.6 x	1x
Refrigerant Oil	Synthetic Oil (FW50S)	Synthetic Oil (FV50S)	Mineral Oil
Toxicity	None	None	None
Flammability	A2L Mildly flammable A1 Non-flammable A1 No		A1 Non-flammable



Intelligently Balances Energy Savings and Comfort

As each room in your home is different, ECO Mode with Artificial Intelligence (A.I.) Control efficiently cools your room based on the amount of heat load and air conditioning capacity. It finds the perfect ECO balance between power consumption and time taken to reach the desired temperature to maintain your comfort with minimal energy waste.

ECO Mode with A.I. Control will automatically learn and judge what is the optimal ECO level based on:

Room condition

2 Heat Source can be due to: (A) Sunlight and lighting in the room (B) Computers and appliances

When Your Air Conditioner is Switched On

(C) Body heat





 Requires Fast Cooling ECO Mode with A.I. prioritises on maximising cooling comfort while saving energy through ECO Mode.


 Does not require Fast Cooling ECO Mode with A.I. prioritises on maximising energy savings over cooling comfort.

After Reaching Set Temperature



 Consistent comfort day or night • Saves energy after reaching set temnerature

ECO Mode with A.I. continues to save energy and automatically adjusts room temperature for consistent cooling comfort



Normal Mode:

Normal Mode, Outside temperature : 35°C/24°C Remote setting temperature : 25°C, with Fan Speed: High, Horizontal Airflow direction : Middle Vertical Airflow direction : Straight

Total power consumption amount is measured for 1 hour under stable operation At Panasonic Amenity Room (size : 13.3m²) The effect differs according to conditions in installation and usage

* Applicable for models with ECO+A.I. function only.



Fits Perfectly Anywhere

Panasonic air conditioners are designed to be compact in size, minimalist with matt finishing, enabling them to be easily fitted and seamlessly harmonized with any interior. Its uniquely designed structure enhances durability, yet conveniently eases installation and maintenance routines.


The Good Design Award 2020 has recognised its achievement of balancing product design and function for the benefit of the global community¹.



¹Good Design Award 2020 applicable to DELUXE INVERTER (1.0HP-2.0HP), STANDARD INVERTER (1.0HP- 2.0HP) and STANDARD NON-INVERTER (1.0HP-1.5HP).







Built-in support holder makes it easy to securely hold the indoor unit against the wall.

180mm bigger piping space improves work efficiency during installation and servicing.



Stronger & more solid installation plate which provides more stability to better support indoor units.



More open working spaces provide easy view and unobstructed access to setup drain hose and piping.



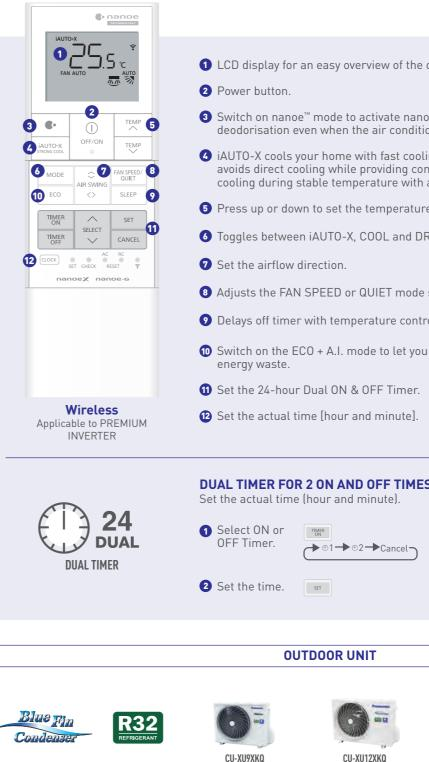
Single wire insert tunnel with wider opening provides front visibility plus easy wire insertion and connection.



FEATU ECO+A.I. HUMIDITY SLEEF і Алто 🖌 ۥnanceX ۥ nanoe-g ᅴᆸ □அ -/--(Randon (Built-in)

EASY-TO-USE REMOTE CONTROLLER

Panasonic's wireless remote controller features a large Liquid Crystal Display (LCD) panel which makes it even more user-friendly. So you can sit back and enjoy easy operation and long-lasting comfort from your Panasonic Air Conditioner.



*When pipes are not extended from the chargeless pipe length, the required amount of refrigerant is already in the unit.

			Pro	oduct Line-	Up
RES					
>	() mode				
32	20m • CS-XU9XKQ CS-XU12XKQ	30m • CS-XU18XKQ CS-XU24XKQ			

v overview of the operation status.
e to activate nanoe™ X and nanoe-G for air purification and en the air conditioner is switched off.
ne with fast cooling together with Shower Cooling which hile providing continuous comfort. Reactivate faster emperature with a second press of the iAUTO-X button.
t the temperature.
D-X, COOL and DRY setting mode.
n.
) or QUIET mode so you can sleep comfortably at night.
emperature control for better sleep.
I. mode to let you enjoy the comfort cooling with minimal
N & OFF Timer.
ur and minute].
AND OFF TIMES PER DAY and minute).
► 32 → Cancel → 31 → 32 → Cancel →



CU-XU18XKQ



CU-XU24XKO

INDOOR UNIT (60Hz) CZ-RD514C CZ-RD514C	Wireless Istandard Wireless CZ-RD514C (Optional) Network Adaptor CZ-RD514C (Optional) MODEL MOOR UNIT 60H2 Exercise Mark MODEL INDOOR UNIT 60H2 CS-XU30VKQ OUTDOOR UNIT CU-XU30VKQ Cooling Capacity Imin-max k/W 8.2011.15-10.001 Cooling Capacity Imin-max k/h 29,520 (4,140-36,000) EER Imin-max k/hW 12.83 (11.83-11.25) ELectrical Data Current A 11.0 Power Input (min-max) W 2,330 (350-3,200) Moisture Removal L/h (Pt/h) 4.8 (10.11 Air Circulation Indoor m'ymin (ft/min) 21.3 (750) Midorr m'ymin (ft/min) 50.2 (1,770) 10.4 (7) (7) (7) (7)		IOUNTED	PREMIUM INVERTER Sing	le-Split Type
INDOR UNIT (60Hz) CS-XU30VK0 OUTDOOR UNIT CU-XU30VK0 Cooling Capacity (min-max) kW 8.20 (1.15-10.00) Cooling Capacity (min-max) kJ/h 29,520 (4,140-36,000) EER (min-max) kJ/hW 12.83 (11.83-11.25) Cooling Capacity Voltage V 230 ELectrical Data Current A 11.0 Power Input (min-max) W 2,300 (350-3,200) Moisture Removal L/h (Pt/h) 4.81(10.1) Air Circulation m ³ /min (ft ¹ /min) 21.3 (750) Noise Level Indoor (H / L / Q-Lo) dB (A) 4737/34	Image of the second decision decision of the second decision	CS-XU30VKQ			Wireless Wireless Network Adapt [Standard] CZ-RD514C CZ-TACG1
MODEL OUTDOOR UNIT CU-XU30VKQ Cooling Capacity [min-max] kW 8.20 [1.15-10.00] [min-max] kJ/h 29,520 [4,140-36,000] EER [min-max] kJ/hW 12.83 [11.83-11.25] EER [min-max] kJ/hW 12.83 [11.83-11.25] ELectrical Data Voltage V 230 Current A 11.0 10 Power Input [min-max] W 2,300 [350-3,200] 10 Moisture Removal L/h [Pt/h] 4.8 [10.1] 4.8 [10.1] Air Circulation Indoor m³/min [ft³/min] 21.3 (750] Noise Level Indoor (H / L / Q-Lo) dB (A) 47/37/34	MODEL OUTDOOR UNIT CU-xU30VKQ Cooling Capacity [min-max] kW 8.20 (1.15-10.00) (min-max] kJ/h 29,520 (4,140-36,000) EER [min-max] kJ/hW 12.83 (11.83-11.25) EER [min-max] kJ/hW 12.83 (11.83-11.25) ELectrical Data Current A 11.0 Power Input (min-max) W 2,300 (350-3,200) Moisture Removal L/h (Pt/h) 4.8 (10.1) Air Circulation Indoor m ³ /min (ft ⁹ /min) 21.3 (750) Noise Level Indoor (H / L / Q-Lo) dB (A) 47/37/34 Noise Level Meight mm 302 (795)				
OUTDOOR UNIT CU-XU30VKQ Cooling Capacity [min-max] kW 8.20 [1.15-10.00] [min-max] kJ/h 29,520 [4,140-36,000] EER [min-max] kJ/hW 12.83 [11.83-11.25] EER [min-max] kJ/hW 12.83 [11.83-11.25] ELectrical Data Voltage V 230 Current A 11.0 Power Input (min-max) W 2,300 [350-3,200] Moisture Removal L/h [Pt/h] 4.8 (10.1] Air Circulation Indoor m³/min [ft³/min] 21.3 (750] Noise Level Indoor (H / L / Q-Lo) dB [A] 47/37/34	OUTDOOR UNIT CU-XU30VKQ Cooling Capacity [min-max] kW 8.20 (1.15-10.00) [min-max] kJ/h 29,520 (4,140-36,000) EER [min-max] kJ/hW 12.83 (11.83-11.25) EER [min-max] kJ/hW 12.83 (11.83-11.25) ELectrical Data Voltage V 230 Electrical Data Current A 11.0 Power Input (min-max) W 2,300 (350-3,200) Moisture Removal L/h (Pt/h) 4.8 (10.1) Air Circulation Indoor m³/min (ft³/min) 21.3 (750) Noise Level Indoor (H / L / Q-Lo) dB (A) 47/37/34 Meight mm 302 (795)		-	G.nanoe-G AEROV	
Cooling Capacity Imin-max kJ/h 29,520 [4,140-36,000] EER [min-max] kJ/hW 12.83 [11.83-11.25] EER [win-max] kJ/hW 12.83 [11.83-11.25] ELectrical Data Voltage V 230 Current A 11.0 100 Power Input (min-max) W 2,300 [350-3,200] 100 Moisture Removal L/h [Pt/h] 4.8 [10.1] 4.8 [10.1] Air Circulation Indoor m ⁹ /min [ft ⁹ /min] 21.3 [750] Noise Level Indoor (H / L / Q-Lo) dB [A] 47/37/34	Cooling Capacity Imin-max k.J/h 29,520 (4,140-36,000) EER (min-max) k.J/hW 12.83 (11.83-11.25) EER (min-max) k.J/hW 12.83 (11.83-11.25) ELectrical Data Voltage V 230 ELectrical Data Current A 11.0 Power Input (min-max) W 2,300 (350-3,200) Moisture Removal L/h (Pt/h) 4.8 (10.1) Air Circulation Indoor m³/min (ft³/min) 21.3 (750) Noise Level Indoor (H / L / Q-Lo) dB (A) 47/37/34 Noise Level Utdoor (H) dB (A) 53 Height mm 302 (795)	MODEL	(nanoe X Generator Mark 1)		CS-XU30VKQ
EER [min-max] kJ/hW 12.83 [11.83-11.25] Lectrical Data Voltage V 230 Electrical Data Current A 11.0 Power Input (min-max) W 2,300 (350-3,200) Moisture Removal L/h (Pt/h) 4.8 (10.1) Air Circulation Indoor m ² /min (ft ² /min) 21.3 (750) Noise Level Indoor (H / L / Q-Lo) dB (A) 47/37/34	EER (min-max) kJ/hW 12.83 (11.83-11.25) ELECTRICAL Data Voltage V 230 ELECTRICAL Data Current A 11.0 Power Input (min-max) W 2,300 (350-3,200) Moisture Removal L/h (Pt/h) 4.8 (10.1) Air Circulation Indoor m³/min (ft³/min) 21.3 (750) Noise Level Indoor (H / L / Q-Lo) dB (A) 47/37/34 Noise Level Utdoor (H) dB (A) 53	MODEL	INDOOR UNIT OUTDOOR UNIT	(60Hz)	CU-XU30VKQ
Voltage V 230 Electrical Data Current A 11.0 Power Input (min-max) W 2,300 (350-3,200) Moisture Removal L/h (Pt/h) 4.8 (10.1) Air Circulation Indoor m³/min (ft³/min) 21.3 (750) Noise Level Indoor (H / L / Q-Lo) dB (A) 47/37/34	Voltage V 230 Electrical Data Current A 11.0 Power Input (min-max) W 2,300 (350-3,200) Moisture Removal L/h (Pt/h) 4.8 (10.1) Air Circulation Indoor m ³ /min (ft ³ /min) 21.3 (750) Noise Level Indoor (H / L / Q-Lo) dB (A) 47/37/34 Height mm 302 (795)		INDOOR UNIT OUTDOOR UNIT (min-max)	(60Hz) kW	ритецивент. отчанив. сооц. СS-XU30VKQ СU-XU30VKQ 8.20 (1.15-10.00)
Electrical Data Current A 11.0 Power Input (min-max) W 2,300 (350-3,200) Moisture Removal L/h (Pt/h) 4.8 (10.1) Air Circulation Indoor m ³ /min (ft ³ /min) 21.3 (750) Noise Level Indoor (H / L / Q-Lo) dB (A) 47/37/34	Electrical Data Current A 11.0 Power Input (min-max) W 2,300 (350-3,200) Moisture Removal L/h (Pt/h) 4.8 (10.1) Air Circulation Indoor m³/min (ft³/min) 21.3 (750) Noise Level Indoor (H / L / Q-Lo) dB (A) 47/37/34 Height mm 302 (795)	Cooling Capacity	INDOOR UNIT OUTDOOR UNIT (min-max) (min-max)	(60Hz) (60Hz) kW kJ/h	ритецивент. отчиния. соос. ССУ-ХИЗОУКО СU-ХИЗОУКО 8.20 (1.15-10.00) 29,520 (4,140-36,000)
Moisture Removal L/h (Pt/h) 4.8 (10.1) Air Circulation Indoor m³/min (ft³/min) 21.3 (750) Outdoor m³/min (ft³/min) 50.2 (1,770) Noise Level Indoor (H / L / Q-Lo) dB (A) 47/37/34	Moisture Removal L/h (Pt/h) 4.8 (10.1) Air Circulation Indoor m³/min (ft³/min) 21.3 (750) Outdoor m³/min (ft³/min) 50.2 (1,770) Noise Level Indoor (H / L / Q-Lo) dB (A) 47/37/34 Outdoor (H) dB (A) 53 Height mm 302 (795)	Cooling Capacity	INDOOR UNIT OUTDOOR UNIT (min-max) (min-max) (min-max)	(60Hz) kW kJ/h kJ/hW	СС-ХИЗОVКО СU-ХИЗОVКО 8.20 (1.15-10.00) 29,520 (4,140-36,000) 12.83 (11.83-11.25)
Indoor m²/min (ft²/min) 21.3 (750) Outdoor m²/min (ft²/min) 50.2 (1,770) Noise Level Indoor (H / L / Q-Lo) dB (A) 47/37/34	Indoor m³/min [ft³/min] 21.3 (750) Outdoor m³/min [ft³/min] 50.2 (1,770) Noise Level Indoor (H / L / Q-Lo) dB (A) 47/37/34 Outdoor (H) dB (A) 53 Height mm 302 (795)	Cooling Capacity EER	INDOOR UNIT OUTDOOR UNIT (min-max) (min-max) (min-max) Voltage	(60Hz) (60Hz) kW kJ/h kJ/hW V	китецивент. личнине. соос. СС-ХИЗОУКО СU-ХИЗОУКО 8.20 (1.15-10.00) 29,520 (4,140-36,000) 12.83 (11.83-11.25) 230
Air Circulation Outdoor m²/min [ft²/min] 50.2 [1,770] Noise Level Indoor (H / L / Q-Lo) dB [A] 47/37/34	Air Circulation Outdoor m ³ /min (ft ³ /min) 50.2 (1,770) Noise Level Indoor (H / L / Q-Lo) dB (A) 47/37/34 Outdoor (H) dB (A) 53 Height mm 302 (795)	Cooling Capacity EER	INDOOR UNIT OUTDOOR UNIT (min-max) (min-max) (min-max) Voltage Current	(60Hz) (60Hz) kW kJ/h kJ/hW V A	СС-ХИЗОУКО СU-ХИЗОУКО 8.20 (1.15-10.00) 29,520 (4,140-36,000) 12.83 (11.83-11.25) 230 11.0
Outdoor m³/min (ft³/min) 50.2 (1,770) Noise Level Indoor (H / L / Q-Lo) dB (A) 47/37/34	Outdoor m³/min (ft³/min) 50.2 (1,770) Noise Level Indoor (H / L / Q-Lo) dB (A) 47/37/34 Outdoor (H) dB (A) 53 Height mm 302 (795)	Cooling Capacity EER Electrical Data	INDOOR UNIT OUTDOOR UNIT (min-max) (min-max) (min-max) Voltage Current	(60Hz) (60Hz) kW kJ/h kJ/hW V A W	СС-ХИЗОУКО СU-ХИЗОУКО 8.20 (1.15-10.00) 29,520 (4,140-36,000) 12.83 (11.83-11.25) 230 11.0 2,300 (350-3,200)
Noise Level	Noise Level Outdoor (H) dB (A) 53 Height mm 302 (795)	Cooling Capacity EER Electrical Data Moisture Removal	INDOOR UNIT OUTDOOR UNIT (min-max) (min-max) (min-max) Voltage Current Power Input (min-max)	(60Hz) (60Hz) kW kJ/h kJ/hW V A A W L/h (Pt/h)	СС-ХИЗОУКО СU-ХИЗОУКО 8.20 (1.15-10.00) 29,520 (4,140-36,000) 12.83 (11.83-11.25) 230 11.0 2,300 (350-3,200) 4.8 (10.1)
	Outdoor (H) dB (A) 53 Height mm 302 (795)	Cooling Capacity EER Electrical Data Moisture Removal	INDOOR UNIT OUTDOOR UNIT (min-max) (min-max) (min-max) Voltage Current Power Input (min-max) Indoor	- (60Hz) (60Hz) kW kJ/h kJ/hW V V V A W L/h (Pt/h) m³/min (ft³/min)	СС-ХИЗОУКО СU-ХИЗОУКО 8.20 (1.15-10.00) 29,520 (4,140-36,000) 12.83 (11.83-11.25) 230 11.0 2,300 (350-3,200) 4.8 (10.1) 21.3 (750)
Outdoor [H] dB [A] 53	Height	Cooling Capacity EER Electrical Data Moisture Removal Air Circulation	INDOOR UNIT OUTDOOR UNIT (min-max) (min-max) (min-max) Voltage Current Power Input (min-max) Indoor Outdoor	(60Hz) (60Hz) kW kJ/h kJ/hW V A W L/h (Pt/h) m³/min (ft³/min) m³/min (ft³/min)	ССS-XU30VKQ СU-XU30VKQ 8.20 (1.15-10.00) 29,520 (4,140-36,000) 12.83 (11.83-11.25) 230 11.0 2,300 (350-3,200) 4.8 (10.1) 21.3 (750) 50.2 (1,770)
	Height inch 11-29/32 [31-5/16]	Cooling Capacity EER Electrical Data Moisture Removal Air Circulation	INDOOR UNIT OUTDOOR UNIT (min-max) (min-max) (min-max) (min-max) Voltage Current Power Input (min-max) Indoor Outdoor Indoor (H / L / Q-Lo)	(60Hz) (60Hz) kW kJ/h kJ/hW V Q V L/h (Pt/h) m³/min (ft³/min) m³/min (ft³/min) dB (A)	ССS-XU30VKQ СU-XU30VKQ 8.20 (1.15-10.00) 29,520 (4,140-36,000) 12.83 (11.83-11.25) 230 11.0 2,300 (350-3,200) 4.8 (10.1) 21.3 (750) 50.2 (1,770) 47/37/34
Height		Cooling Capacity EER Electrical Data Moisture Removal Air Circulation	INDOOR UNIT OUTDOOR UNIT (min-max) (min-max) (min-max) (min-max) Voltage Current Power Input (min-max) Indoor Outdoor Indoor (H / L / Q-Lo) Outdoor (H)	(60Hz) (60Hz) kW kJ/h kJ/hW V A W L/h (Pt/h) m³/min (ft³/min) m³/min (ft³/min) dB (A) dB (A)	ССS-XU30VKQ СU-XU30VKQ 8.20 (1.15-10.00) 29,520 (4,140-36,000) 12.83 (11.83-11.25) 230 11.0 2,300 (350-3,200) 4.8 (10.1) 21.3 (750) 50.2 (1,770) 47/37/34 53

inch

mm

inch

mm

inch

mm

inch

kg (lb)

kg (lb)

mm (inch)

mm (inch)

m

m

m

g/m

9-1/2 (12-5/8)

287 [899]

11-5/16 (35-13/32)

1,190 (1,049)

46-7/8 (41-5/16)

378 (485)

14-29/32 (19-1/8)

13 (29) / 55 (121)

15 (33) / 60 (132) ø 6.35 (1/4)

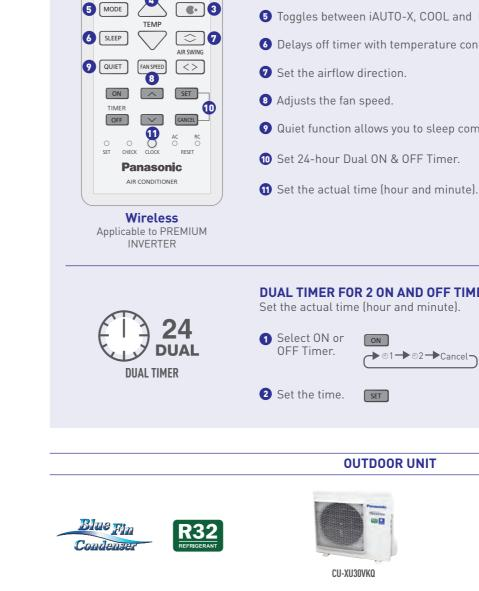
ø 15.88 (5/8)

10.0

30

20

25 Outdoor



*When pipes are not extended from the chargeless pipe length, the required amount of refrigerant is already in the unit.

Height

Width

Depth

Indoor / Outdoor

Indoor / Outdoor

Chargeless Pipe Length

Maximum Pipe Length

Maximum Elevation Length

Additional Refrigerant Gas*

Liquid Side

Gas Side

Packaging Dimension Indoor (Outdoor)

Net Weight

Gross Weight

Diameter

Refrigerant Pipe

Pipe Extension

Power Supply

			 	Product Line-Up
FEAT	URES			
↘	(ji mode			
andom)		30m •		

EASY-TO-USE REMOTE CONTROLLER

SLEEP

□அ

і Анто 🗙

ۥnancex

C•iAUTO-X

2 [AUTO-X]

25.5 c ANTO ANTO

12:00 AND

Panasonic's wireless remote controller features a large Liquid Crystal Display (LCD) panel which makes it even more user-friendly. So you can sit back and enjoy easy operation and long-lasting comfort from your Panasonic Air Conditioner.

1 LCD display for an easy overview of the operation status.

2 iAUTO-X lets you come home to fast cooling. Then enjoy continuous comfort with Shower Cooling which avoids direct cooling.

3 Switch on nanoe[™] mode to activate nanoe[™] X and nanoe-G for air purification and deodorisation even when the air conditioner is switched off.

O Press up or down to set the temperature.

5 Toggles between iAUTO-X, COOL and DRY setting mode.

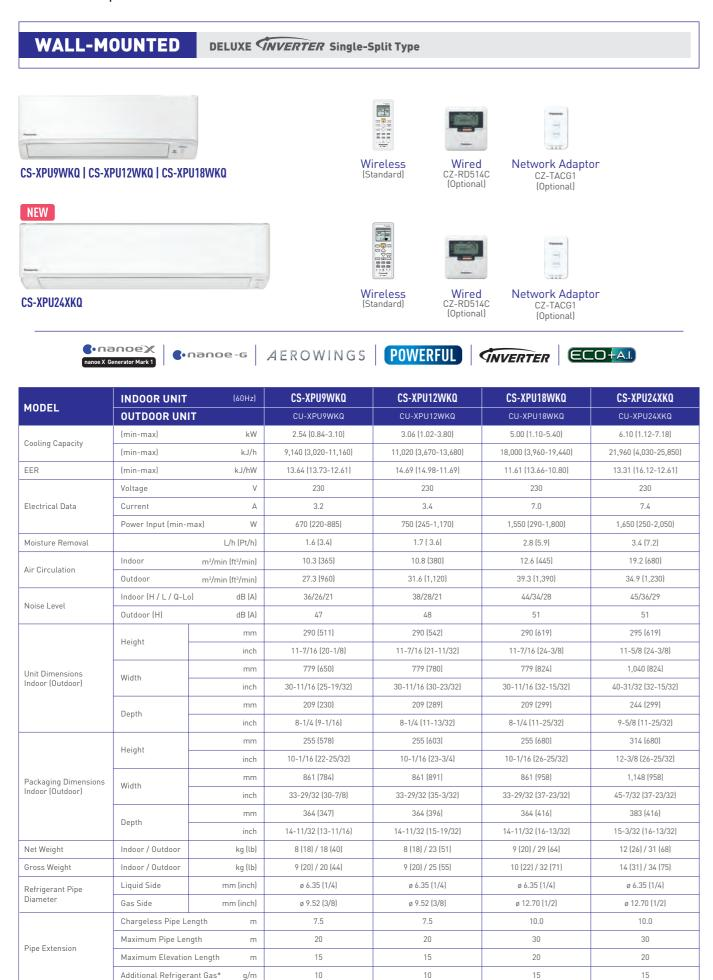
6 Delays off timer with temperature control for better sleep.

9 Quiet function allows you to sleep comfortably at night.

DUAL TIMER FOR 2 ON AND OFF TIMES PER DAY

→ ⊕1→ ⊕2→Cancel-





FEATURES ECO+A.I. ()_J • nanoe-g noex 凤 Õ **-/→**₃₂ CS-XPU9WKQ CS-XPU12WKQ CS-XPU9WKQ CS-XPU24XKQ CS-XPU12WK0 CS-XPU18WKQ CS-XPU18WKQ

EASY-TO-USE REMOTE CONTROLLER

Panasonic's wireless remote controller features a large Liquid Crystal Display (LCD) panel which makes it even more user-friendly. So you can sit back and enjoy easy operation and long-lasting comfort from your Panasonic Air Conditioner.

	1 LCD display for an easy
	2 Toggles setting between POWERFUL mode provid saving.
	 Switch on nanoe[™] mode and deodorisation even
	Press up or down to set
TEMP	5 Toggles between AUTO,
SLEEP FAN SPEED/ OUIET < SLEEP ON SET	6 Delays off timer with ter
TIMER OFF CANCEL	 Adjusts the FAN SPEED
	8 Set the airflow direction
	Set 24-hour Dual ON & 0
Wireless Applicable to CS-XPU24XKQ	🔟 Set the actual time (hou
UP TO	P s



OUTDOOR UNIT





CU-XPU9WK0

*When pipes are not extended from the chargeless pipe length, the required amount of refrigerant is already in the unit

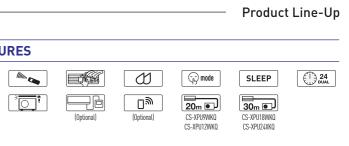
Outdoor

Outdoor

Outdoor

Outdoor

Power Supply



overview of the operation status.

n POWERFUL mode and ECO with A.I. setting mode. ides fast cooling while ECO with A.I. mode provides energy

e to activate nanoe™ X and nanoe-G for air purification when the air conditioner is switched off.

the temperature.

COOL and DRY setting mode.

mperature control for better sleep.

or QUIET mode so you can sleep comfortably at night.

OFF Timer.

ur and minute)

Powerful Cooling at Start-up

POWERFUL Mode cools your room faster by 18% at the start to bring you cooling comfort instantly on a hot day.

Press (POWERFUL) once to switch ON POWERFUL Mode.

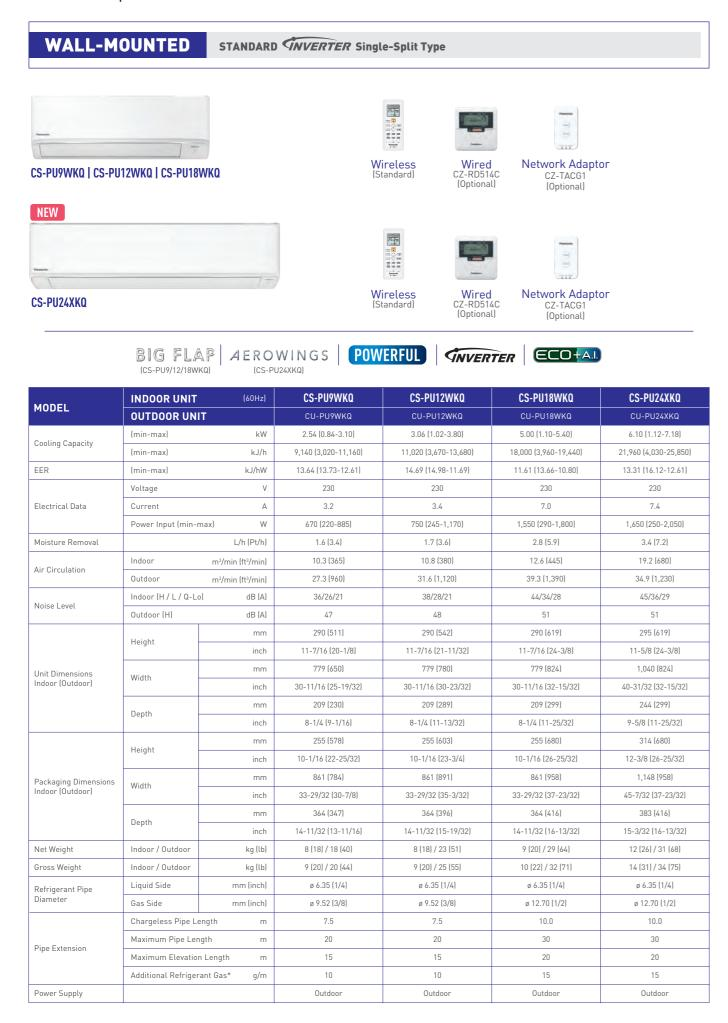
* Comparison of POWERFUL Cool Mode & normal cool mode by using 1.5HP Inverter Model.



CU-XPU12WK0



CU-XPU18WK0 CU-XPU24XKQ



FEATU 21 구Ь Õ **-/→**₃₂

EASY-TO-USE REMOTE CONTROLLER

Panasonic's wireless remote controller features a large Liquid Crystal Display (LCD) panel which makes it even more user-friendly. So you can sit back and enjoy easy operation and long-lasting comfort from your Panasonic Air Conditioner.

	 LCD display for an easy
	2 Toggles setting between POWERFUL mode provi saving.
OFF/ON	3 Toggles between AUTO,
MODE	Press up or down to set
SLEEP TEMP AIR SWING 7	6 Adjusts the FAN SPEED
ON SET	6 Delays off timer with ter
	Set the airflow direction
SET CHECK CLOCK RESET	8 Set the 24-hour Dual Of
AIR CONDITIONER	9 Set the actual time (hou
Wireless Applicable to STANDARD INVERTER	
	.ong Airflow



0

0

6

Long Airflow with Big Flap Big bottom flap directs cooling and comforting air across the room for an optimal cooling



OUTDOOR UNIT





CU-PU9WK0

*When pipes are not extended from the chargeless pipe length, the required amount of refrigerant is already in the unit

				Product Line-Up
RES				
(mode	C 24 DUAL		SLEEP	
(Optional)	ECO+A.	() () () () () () () () () () () () () (20m CS-PU9WKQ CS-PU12WKQ	30m CS-PU24XK0

overview of the operation status.

n POWERFUL mode and ECO with A.I. setting mode. ides fast cooling while ECO with A.I. mode provides energy

, COOL and DRY setting mode.

t the temperature.

) or QUIET mode so you can sleep comfortably at night.

mperature control for better sleep.

N & OFF Timer.

ur and minute).



Powerful Cooling at Start-up POWERFUL Mode cools your room faster by 18%* at the start to bring you cooling comfort instantly on a hot day.

*Comparison of POWERFUL Cool Mode & normal cool mode by using 1.5HP Inverter Model.





CU-PU18WK0 CU-PU24XKQ

WALL-MOUNTED

STANDARD GNVERTER Single-Split Type



POWERFUL

	INDOOR UNIT	(60Hz)	CS-PU36WKQ
MODEL	OUTDOOR UNIT		CU-PU36WKQ
	(min-max) kW		10.0 (2.7-11.0)
Cooling Capacity	(min-max) kJ/h		36,000 (9,720-39,600)
EER	(min-max)	kJ/hW	10.8 (17.1-10.6)
-	Voltage	V	230
Electrical Data	Current	A	15.0
	Power Input (min-r	max) W	3,330 (570-3,730)
Moisture Removal		L/h (Pt/h)	4.4 (9.4)
Air Circulation	Indoor	m³/min (ft³/min)	24.0 [847]
Air Circulation	Outdoor	m³/min (ft³/min)	82.2 (2,902)
Naina Laura	Indoor (H / L / Q-Le	dB (A)	49/39
Noise Level	Outdoor (H)	dB (A)	57
	llainha	mm	295 (955)
	Height	inch	11-5/8 [37-5/8]
Unit Dimensions	Width	mm	1,160 (1,100)
Indoor (Outdoor)	wiath	inch	45-11/16 (43-5/16)
	Depth	mm	255 (370)
	Depth	inch	10-1/16 [14-19/32]
	Height	mm	375 (1,018)
	neight	inch	14-25/32 [40-3/32]
Packaging Dimensions	Width	mm	1,250 [1,305]
Indoor (Outdoor)	Width	inch	49-7/32 [51-13/32]
	Depth	mm	331 (535)
	Deptil	inch	13-1/16 [21-3/32]
Net Weight	Indoor / Outdoor	kg (lb)	14 (31) / 76 (168)
Gross Weight	Indoor / Outdoor	kg (lb)	20 [44] / 85 [187]
Refrigerant Pipe	Liquid Side	mm (inch)	ø 6.35 (1/4)
Diameter	Gas Side	mm (inch)	ø 15.88 (5/8)
	Chargeless Pipe Length m		10.0
Pipe Extension	Maximum Pipe Length m		30
T THE EXTENSION	Maximum Elevation	n Length m	20
	Additional Refriger	rant Gas* g/m	25
Power Supply			Outdoor

*When pipes are not extended from the chargeless pipe length, the required amount of refrigerant is already in the unit.

EASY-TO-USE REMOTE CONTROLLER

Panasonic's wireless remote controller features a large Liquid Crystal Display (LCD) panel which makes it even more user-friendly. So you can sit back and enjoy easy operation and long-lasting comfort from your Panasonic Air Conditioner.

	Panasonic Air Co)
AIR CONDITIONER		
	1 LCD display for an easy overvi	e
	2 Set the vertical airflow direction	0
	3 Press up or down to set the te	r
	Adjusts the fan speed.	
2 AIR SWING SPEED	5 Toggles between AUTO, COOL	
	6 Toggles setting between POW when you want to cool down th down the unit.	
SLEEP THER TONE	Press the SLEEP button to cor	h
CHECK AC RESET RC RESET	8 Set the ON & OFF Timer in 12-	_
Panasonic	Press the AUTO DRY FINISH b	ι
Wireless	unit.	
Applicable to STANDARD INVERTER		
TO SET POWER	RFUL/QUIET MODE	,
POWERFUL OUET Powerful or (Quiet operation Th	
POWERFU		-
• Used when you want to cool of	down the room quickly * S	5
1 Press the ROWERFUL button on	ce to activate the "POWERFUL" (1)	
QUIET	0)
Used when you want to quiet Press the POWERFUL button on	down the unit. ce again to activate the "QUIET"	
mode. The "QUIET" indicat illuminates (Green).	or on the indoor unit is	_
CANCEL	* S p	
or quiet function. The "POV	ce again to cancel the powerful 🛛 🚺	
on the indoor unit is no illu	VERFUL" or "QUIET" indicator	
	VERFUL" or "QUIET" indicator minate. ed, the indoor unit "POWERFUL" of "OUIET" indicator 2	
Note: When the powerful/quiet function be activat	VERFUL" or "QUIET" indicator minate. ed, the indoor unit "POWERFUL" of "OUIET" indicator for this function on remote control screen.	
Note: When the powerful/quiet function be activat	VERFUL" or "QUIET" indicator minate. ed, the indoor unit "POWERFUL" of "OUIET" indicator 2	





CU-PU36WKQ

ew of the operation status.

on.

mperature.

and DRY setting mode.

/ERFUL mode and Quiet mode. Press POWERFUL mode he room quickly while Quiet mode allow you to quiet

ntrol temperature and fan speed for better sleep.

-hour range in 1 hour increment.

button when you want to dry the air conditioner indoor

TO SET THE TIMER

e ON and OFF time can be set in the 12 hour range in 1 hour crement.

ON TIMER setting

c	Set the	"0N	TIMER"	only	when	unit	in	off	period.	During	ON	
	period t	he "	ON TIME	ER" is	s inval	id.						

Press the TIMER button

• Each press can change the set time from 6, 7, 8...12, 1, 2...5...

• Press and hold the button to change setting time continuously. Press the SET button

(The "TIMER" indicator on the indoor unit is illumination (Orange)).

OFF TIMER setting

Set the "OFF TIMER" only when unit in off period. During OFF period the "OFF TIMER" is invalid.

Press the TIMER button

• Each press can change the set time from 1, 2, 3, 4...12, 1, 2... • Press and hold the button to change setting time continuously.

Press the SET button (The "TIMER" indicator on the indoor unit is illumination (Orange)).

UNIT

WALL-MOUNTED

STANDARD NON-INVERTER Single-Split Type



CS-PN18XKQ | CS-PN24XKQ

Wireless (Standard)

BIG FLAP AEROWINGS POWERFUL (CS-PN9/12XKQ) (CS-PN18/24XKQ)

	INDOOR UNIT	(60Hz)	CS-PN9XKQ	CS-PN12XKQ	CS-PN18XKQ	CS-PN24XKQ
MODEL	OUTDOOR UN	ІТ	CU-PN9XKQ	CU-PN12XKQ	CU-PN18XKQ	CU-PN24XKQ
	(min-max)	kW	2.67	3.55	5.25	6.80
Cooling Capacity	(min-max)	kJ/h	9,610	12,780	18,900	24,480
EER	(min-max)	kJ/hW	11.2	11.5	11.2	11.4
	Voltage	V	230	230	230	230
Electrical Data	Current	А	3.8	4.9	7.4	9.6
	Power Input (min-	max) W	860	1,110	1,690	2,140
Moisture Removal		L/h (Pt/h)	1.6 (3.4)	2.1 (4.4)	2.9 (6.1)	3.9 (8.2)
	Indoor	m³/min (ft³/min)	10.4 [367]	11.5 (406)	17.9 (632)	20.5 (724)
Air Circulation	Outdoor	m³/min (ft³/min)	29.2 [1,030]	33.6 (1,190)	36.9 (1,300)	52.5 (1,850)
	Indoor (H / L / Q-L	o] dB (A)	36/26	40/29	43/39	47/42
Noise Level	Outdoor (H)	dB (A)	49	50	54	55
		mm	290 (511)	290 (542)	295 (619)	295 (695)
Unit Dimensions	Height	inch	11-7/16 (20-1/8)	11-7/16 [21-11/32]	11-5/8 (24-3/8)	11-5/8 [27-3/8]
		mm	779 (650)	779 (780)	1,040 (824)	1,040 (875)
Indoor (Outdoor)	Width	inch	30-11/16 (25-19/32)	30-11/16 (30-23/32)	40-31/32 (32-15/32)	40-31/32 (34-15/32)
	D 11	mm	209 (230)	209 (289)	244 (299)	244 (320)
	Depth	inch	8-1/4 [9-1/16]	8-1/4 (11-13/32)	9-5/8 (11-25/32)	9-5/8 [12-5/8]
	Uninka	mm	255 (578)	255 (603)	314 (680)	314 (761)
	Height	inch	10-1/16 (22-25/32)	10-1/16 (23-3/4)	12-3/8 (26-25/32)	12-3/8 [29-31/32]
Packaging Dimensions	Width	mm	861 (784)	861 (891)	1,148 (958)	1,148 (1,049)
Indoor (Outdoor)	wiath	inch	33-29/32 (30-7/8)	33-29/32 [35-3/32]	45-7/32 (37-23/32)	45-7/32 (41-5/16)
	D. II	mm	364 (347)	364 (396)	383 (416)	383 (460)
	Depth	inch	14-11/32 (13-11/16)	14-11/32 (15-19/32)	15-3/32 (16-13/32)	15-3/32 (18-1/8)
Net Weight	Indoor / Outdoor	kg (lb)	8 (18) / 21 (46)	8 (18) / 28 (62)	12 (26) / 35 (77)	12 (26) / 54 (119)
Gross Weight	Indoor / Outdoor	kg (lb)	9 (20) / 23 (51)	9 (20) / 30 (66)	14 (31) / 38 (84)	14 (31) / 58 (128)
Refrigerant Pipe	Liquid Side	mm (inch)	ø 6.35 (1/4)	ø 6.35 (1/4)	ø 6.35 (1/4)	ø 6.35 (1/4)
Diameter	Gas Side	mm (inch)	ø 9.52 (3/8)	ø 12.70 (1/2)	ø 12.70 (1/2)	ø 15.88 (5/8)
	Chargeless Pipe L	ength m	7.5	7.5	7.5	7.5
Dina Evtancia-	Maximum Pipe Lei	ngth m	20	20	30	30
Pipe Extension	Maximum Elevatio	n Length m	15	15	20	20
	Additional Refrige	rant Gas* g/m	10	10	15	25
Power Supply			Outdoor	Outdoor	Outdoor	Outdoor
	-			1	1	1

FEATU (?<u>)</u> (mode SLEEP **()**24 ▲ ↓

EASY-TO-USE REMOTE CONTROLLER

Panasonic's wireless remote controller feature a large Liquid Crystal Display (LCD) panel which makes it even more user-friendly. So you can sit back and enjoy easy operation and long-lasting comfort from your Panasonic Air Conditioner.

COOL	1 LCD display for an easy
	Pressing the POWERFU with full power and a st home or when unexpect
	3 Toggles between AUTO,
	OPress up or down to set
	6 Adjusts the FAN SPEED
ON SET	6 Delays off timer with ter
OFF CANCEL CANCEL CLOCK RESET	Set the airflow direction
Panasonic Air conditioner	3 Set the 24-hour ON & 0
Wireless Applicable to STANDARD NON-INVERTER	 Set the actual time (hout
	.ong Airflow



with Big Flap Big bottom flap directs cooling and comforting air across the room for an optimal cooling sensation.

OUTDOOR UNIT





CU-PN9XKQ

*When pipes are not extended from the chargeless pipe length, the required amount of refrigerant is already in the unit.

			 Product Line-Up
RES			
		۲۵ (
(Random)	20m CS-PN9XKQ CS-PN12XKQ	30m • CS-PN18XKQ CS-PN24XKQ	

overview of the operation status.

JL button cools the room quickly. It provides fast comfort rong airflow. This is perfect use immediately after coming cted guests arrive.

, COOL and DRY setting mode.

t the temperature.

O or QUIET mode so you can sleep comfortably at night.

emperature control for better sleep.

DFF Timer.

ur and minute).



Powerful Cooling at Start-up POWERFUL Mode cools your room faster at the start to bring you cooling comfort instantly on a hot day.



CU-PN12XKQ



CU-PN18XKQ



CU-PN24XKQ



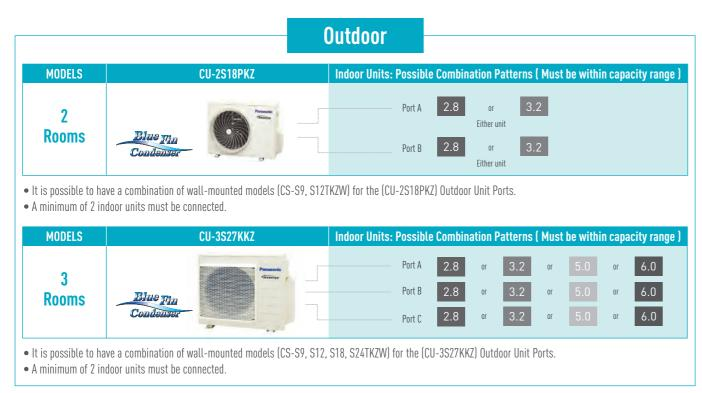
Compact and lightweight design to fit every building type

• The multi-split system offers greater installation versatility and space-saving choices for condominium with limited free space.



Multi-Split Air Conditioning System

Panasonic's multi-split air conditioning systems are designed to provide more space saving installation for outdoor units. A neater alternative to preserve the exterior appearance of buildings such as condominiums, single and multi-storev residences.



Advantages Of Multi-Split Air Conditioning System

Space-Saving




1 outdoor unit connect to 1 indoor unit

• As 1 outdoor unit is able to connect up to 3 indoor units, this provide flexible customisation according to the layout of your house.

Independent Operation Control

Outdoor unit connects to each indoor unit independently



• Able to adjust the operation settings for each indoor unit separately. If one indoor unit is malfunctions, other indoor units can continue to operate by provide cooling comfort to the rooms.

Flexible Installation

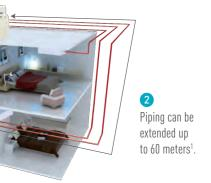
The multi-split system accommodates long pipelines up to 60 meters



Flexible arrangement and installation of indoor and outdoor units based on the room condition, location and installation convenience of the site.

Space-saving installation with less outdoor units required

1 outdoor unit connect up to 3 indoor units





MODEL	INDOOR UNIT	(60Hz)	CS-S9TKZW	CS-S12TKZW	CS-S18TKZW	CS-S24TKZW
Operation			1 unit	1 unit	1 unit	1 unit
0 1: 0 1:		kJ/h	10,080	11,520	18,000	21,600
MODEL Operation Cooling Capacity Electrical Data Moisture Removal Fan Output Air Circulation Sound Pressure Level Dimensions Net Weight Refrigerant Pipe Diameter		kW	2.80	3.20	5.00	6.00
Electrical Data	Voltage	V	230	230	230	230
Moisture Removal		L/h	1.6	1.8	2.7	3.3
Fan Output		W	40	40	30	30
		m³/min	9.8	11.0	19.3	20.3
Air Circulation		ft³/min	345	390	680	715
Sound Pressure Level	Indoor (H / L)	dB (A)	40/29	44/32	47/38	48/39
	Height	mm	295	295	302	302
Dimensions	Width	mm	919	919	1,120	1,120
	Depth	mm	199	199	241	241
Net Weight	Indoor	kg	9	9	12	12
Refrigerant Pipe	Liquid Side	mm	ø 6.35	ø 6.35	ø 6.35	ø 6.35
Diameter	Gas Side	mm	ø 9.52	ø 9.52	ø 9.52	ø 12.70
Power Supply			Outdoor	Outdoor	Indoor	Outdoor

			DUAL-SPLIT MODEL	TRIPLE-SPLIT MODEL		
MODEL	OUTDOOR UNIT	(60Hz)	CU-2S18PKZ	CU-3S27KKZ		
0 1: 0 :	(min-max)	kW	5.00 (1.50-6.00)	7.50 (2.80-9.00)		
Cooling Capacity	(min-max)	kJ/h	18,000 (5,400-21,600)	27,000 (10,080-32,400)		
EER		kJ/hW	12.86	13.11		
	Voltage	V	230	230		
Electrical Data	Current A		6.4	9.6		
	Power Input (min-max)	W	1,400 (250-1,750)	2,060 (520-2,830)		
Sound Pressure Level	Outdoor (H) dB (A		49	49		
Maximum Current			А		12	15.2
Starting Current	A		A		6.6	10.1
Compressor Output	out		900	1,300		
Fan Output		W	40	60		
	Height	mm	619	795		
Dimensions	Width	mm	824 (+70)	875 (+95)		
	Depth	mm	299	320		
Net Weight	Outdoor	kg	37	68		
	Chargeless Pipe Length	m	20	30		
	Mauinung Diag Lag II	1 room	20	25		
Pipe Extension	Maximum Pipe Length	Total	30	60		
	Maximum Elevation Lengt	h m	10	15		
	Additional Refrigerant Gas	s*2 g/m	15	20		

*1 Functionality vary depending on models.
*2 When pipes are not extended from the chargeless pipe length, the required amount of refrigerant is already in the unit.

INVERTER DUAL-SPLIT MODEL (CU-2S18PKZ)

Indees Unit	Combination	Total		Cooling Cap	acity (kJ/h)		Power	Input (W)	Current (A)	Moisture
Indoor Unit	t Combination	Total	Room A	Room B	Total	min-max	Rated	min-max	230V / 60Hz	Removal L/h
1 Deem	2.8	2.8	10,080	—	10,080	3,960-12,600	750	220-1,000	3.6	1.6
1 Room	3.2	3.2	11,520	-	11,520	3,960-14,400	920	220-1,220	4.4	1.8
	2.8 + 2.8	5.6	8,640	8,640	17,280	5,400-20,880	1,310	250-1,690	6.2	1.5 + 1.5
2 Room	2.8 + 3.2	6.0	8,280	9,720	18,000	5,400-21,240	1,490	250-1,710	7.0	1.5 + 1.6
	3.2 + 3.2	6.4	9,000	9,000	18,000	5,400-21,600	1,400	250-1,750	6.4	1.5 + 1.5

INVERTER TRIPLE-SPLIT MODEL (CU-3S27KKZ)

I. d 11		Tetel		Coc	ling Capacit	y (kJ/h)		Powe	r Input (W)	Current (A)	Moisture
Indoor Uni	t Combination	Total	Room A	Room B	Room C	Total	min-max	Rated	min-max	230V / 60Hz	Removal L/h
	2.8	2.8	10,080			10,080	6,120-12,240	700	380-890	3.6	1.6
1 Room	3.2	3.2	11,520			11,520	6,120-14,400	800	380-1,200	4.0	1.8
I KOOIII	5.0	5.0	18,000			18,000	6,840-20,880	1,460	400-1,890	7.0	2.7
	6.0	6.0	21,600			21,600	6,840-22,320	1,920	400-2,070	8.9	3.3
	2.8 + 2.8	5.6	10,080	10,080		20,160	6,120-24,120	1,750	420-2,340	8.3	1.6 + 1.6
	2.8 + 3.2	6.0	10,080	11,520		21,600	6,120-24,120	2,010	420-2,340	9.4	1.6 + 1.8
	2.8 + 5.0	7.8	9,680	17,320		27,000	9,720-28,800	2,810	530-2,980	13.1	1.6 + 2.6
	2.8 + 6.0	8.8	8,600	18,400		27,000	9,720-28,800	2,810	530-2,980	13.1	1.5 + 2.8
2 Room	3.2 + 3.2	6.4	11,520	11,520		23,040	8,280-26,640	2,290	570-3,010	10.7	1.8 + 1.8
	3.2 + 5.0	8.2	10,550	16,450		27,000	10,080-28,800	2,760	530-2,970	12.9	1.7 + 2.5
	3.2 + 6.0	9.2	9,400	17,600		27,000	10,080-28,800	2,760	530-2,970	12.9	1.6 + 2.7
	5.0 + 5.0	10.0	13,500	13,500		27,000	10,440-29,880	2,440	520-2,970	11.4	2.2 + 2.2
	5.0 + 6.0	11.0	12,280	14,720		27,000	10,440-29,880	2,440	520-2,970	11.4	2.0 + 2.3
	6.0 + 6.0	12.0	13,500	13,500		27,000	10,440-29,880	2,440	520-2,970	11.4	2.2 + 2.2
	2.8 + 2.8 + 2.8	8.4	9,000	9,000	9,000	27,000	8,640-28,440	2,740	580-2,840	12.8	1.5 + 1.5 + 1.5
	2.8 + 2.8 + 3.2	8.8	8,600	8,600	9,800	27,000	8,640-28,800	2,690	580-2,850	12.6	1.5 + 1.5 + 1.6
	2.8 + 2.8 + 5.0	10.6	7,130	7,130	12,740	27,000	10,080-31,680	2,250	600-3,010	10.5	1.3 + 1.3 + 2.0
	2.8 + 2.8 + 6.0	11.6	6,520	6,520	13,960	27,000	10,080-31,680	2,250	600-3,010	10.5	1.2 + 1.2 + 2.3
	2.8 + 3.2 + 3.2	9.2	8,200	9,400	9,400	27,000	8,640-28,800	2,690	580-2,860	12.6	1.5 + 1.6 + 1.6
3 Room	2.8 + 3.2 + 5.0	11.0	6,870	7,850	12,280	27,000	10,080-31,680	2,250	600-3,020	10.5	1.2 + 1.4 + 2.0
3 100111	2.8 + 3.2 + 6.0	12.0	6,300	7,200	13,500	27,000	10,080-31,680	2,250	600-3,020	10.5	1.1 + 1.3 + 2.2
	2.8 + 5.0 + 5.0	12.8	5,900	10,550	10,550	27,000	10,080-32,400	2,070	520-2,830	9.7	1.0 + 1.7 + 1.7
	3.2 + 3.2 + 3.2	9.6	9,000	9,000	9,000	27,000	8,640-28,800	2,650	590-2,860	12.4	1.5 + 1.5 + 1.5
	3.2 + 3.2 + 5.0	11.4	7,600	7,600	11,800	27,000	10,080-31,680	2,250	600-3,020	10.5	1.4 + 1.4 + 1.9
	3.2 + 3.2 + 6.0	12.4	6,980	6,980	13,040	27,000	10,080-31,680	2,250	600-3,020	10.5	1.3 + 1.3 + 2.1
	3.2 + 5.0 + 5.0	13.2	6,560	10,220	10,220	27,000	10,080-32,400	2,060	520-2,830	9.6	1.2 + 1.7 + 1.7

	OPTIONAL ACCESSORIES								
■ PIPE SIZE REDUCER		■ PIPE SIZE EXPANDER							
Use at the indoor unit's connection port		Use at the outdoor unit's connection port							
CZ-MA1P	CZ-MA3P	CZ-MA2P							
CS-S12TKZW, CS-S18TKZW	CS-S24TKZW	CS-S24TKZW							

Window Air Conditioners with Pure Energy Savings



*Bacteria deactivation was certified by Bokeh Quality Evaluation Institute. Test Report No: 10042459 and 100042459-2 Bacteria: Staphylococcus aureus NBRC 12732 :Escherichia coli NBRC 3

**Virus deactivation was certified by Osaka Prefectural Institute of Public Health Test Report No: 313360397 Virus: Influenza (H3N2) A/ Hong Kong

***Allergen deactivation was certified by Shinshu University Allergen: Cider Pollen Allergen Cry ji

Inhibits Both Airborne and Adhered Pollutants



*Adhered virus (Influenza virus H1N1 subtype)> [Test organization] Kitasato Research Center for Environmental Science [Test method] Measured the number of virus adhered to a cloth in an approximately 1m³ sized airtight test room [Inhibition method] nanoe™ released [Test substance] Adhered virus [Test result] Inhibited by at least 99.9% in 2 hours (21) 0084 i

XU SERIES: INVERTER Window Type with nanoe™ X Technology





Specifications

MODEL NO.		CW-XU1021VPH	CW-XU1221VPH	CW-XU1821EPH
TECHNICAL DATA	UNIT			
Cooling Capacity	hp	1.0	1.5	2.0
	kJ/h	10,660	12,000	18,750
Power Input	W	860	968	1,524
EER	kJ/hW	12.40	12.40	12.3
Noise Level Indoor (Low)	dB A	46	46	48
Power Source	V/Phase Hz		230 V, 1Ø Phase - 60 Hz	
Refrigerant		R32	R32	R32
PHYSICAL DATA				
Unit Dimension (WxHxD)	mm	560 x 346 x 655	560 x 346 x 655	660 x 428 x 800
Packaging Dimension (WxHxD)	mm	640 x 481 x 728	640 x 481 x 728	760 x 582 x 877
Net Weight	kg	38	38	67
Gross Weight	kg	40	40	70

XN SERIES: DELUXE Window Type







Specifications

MODEL NO.		CW-XN620JPH	CW-XN820JPH	CW-XN920JPH	CW-XN1020VPH	CW-XN1220VPH	CW-XN1820EPH	CW-XN2420EPH
TECHNICAL DATA	UNIT							
Cooling Consoitu	hp	0.5	0.75	1.0	1.0	1.5	2.0	2.5
Cooling Capacity	kJ/h	5,500	7,420	9,500	11,000	13,000	19,100	25,500
Power Input	W	511	616	839	916	1,110	1,640	2,660
EER	kJ/hW	10.8	12	11.3	12	11.7	11.6	9.6
Noise Level Indoor (Low)	dB A	44	44	44	46	46	48	52
Power Source	V/Phase Hz				230 V, 1Ø Phase - 60 Hz	<u>l</u>		
Refrigerant		R32	R32	R32	R32	R32	R32	R32
PHYSICAL DATA								
Unit Dimension (WxHxD)	mm	450 x 346 x 590	450 x 346 x 590	450 x 346 x 590	560 x 346 x 655	560 x 346 x 655	660 x 428 x 800	660 x 428 x 800
Packaging Dimension (WxHxD) mm	505 x 465 x 660	505 x 465 x 660	505 x 465 x 660	649 x 488 x 756	649 x 488 x 756	760 x 582 x 877	760 x 582 x 877
Net Weight	kg	24	28	28	33	35	61	65
Gross Weight	kg	26	30	30	38	40	65	69

MN SERIES: MECHANICAL Window Type



CW-MN1220VPH


CW-MN620JPH CW-MN820JPH CW-MN920JPH

Specifications

MODEL NO.		CW-MN620JPH	CW-MN820JPH	CW-MN920JPH	CW-MN1220VPH
TECHNICAL DATA	UNIT				
0 17 0 7	hp	0.5	0.75	1.0	1.5
Cooling Capacity	kJ/h	5,500	7,420	9,500	13,000
Power Input	W	511	616	839	1,200
EER	kJ/hW	10.8	12	11.3	10.8
Noise Level Indoor (Low)	dB A	44	44	44	46
Power Source	V/Phase Hz		230 V, 1Ø P	nase - 60 Hz	
Refrigerant		R32	R32	R32	R32
PHYSICAL DATA					
Unit Dimension (WxHxD)	mm	450 x 346 x 590	450 x 346 x 590	450 x 346 x 590	560 x 346 x 655
Packaging Dimension (WxHxD)	mm	505 x 465 x 660	505 x 465 x 660	505 x 465 x 660	649 x 488 x 756
Net Weight	kg	24	28	28	35
Gross Weight	kg	26	30	30	40

N SERIES: STANDARD Window Type





Specifications

MODEL NO.		CW-N620JPH	CW-N820JPH	CW-N920JPH	CW-N1020VPH	CW-N1220VPH	CW-N1820EPH	CW-N2420EPH
TECHNICAL DATA	UNIT							
Cooling Consoitu	hp	0.5	0.75	1.0	1.0	1.5	2.0	2.5
Cooling Capacity	kJ/h	5,500	7,420	9,500	11,000	13,000	19,100	25,500
Power Input	W	511	616	839	916	1,200	1,680	2,660
EER	kJ/hW	10.8	12	11.3	12	10.8	11.4	9.6
Noise Level Indoor (Low)	dB A	44	44	44	46	46	48	52
Power Source	V/Phase Hz				230 V, 1Ø Phase - 60 H	Z		
Refrigerant		R32	R32	R32	R32	R32	R32	R32
PHYSICAL DATA								
Unit Dimension (WxHxD)	mm	450 x 346 x 590	450 x 346 x 590	450 x 346 x 590	560 x 346 x 655	560 x 346 x 655	660 x 428 x 800	660 x 428 x 800
Packaging Dimension (WxHxD)	mm	505 x 465 x 660	505 x 465 x 660	505 x 465 x 660	649 x 488 x 756	649 x 488 x 756	760 x 582 x 877	760 x 582 x 877
Net Weight	kg	24	28	28	33	35	61	65
Gross Weight	kg	26	30	30	38	40	65	69







3 Key Elements for Quality Air

Envisioning a comfortable environment is now made a reality. Panasonic maintains three key elements such as Air Conditioning, Air Ventilation and Air Purification to ensure you can enjoy quality air that enriches your life.











Purifies your living space by inhibiting various pollutants to protect you and your family.

Safe air with HEPA composite filter that removes 99.97% of 0.3µm particles.



Ventilation

Maintains a circulated air flow while ventilating indoor air to keep the space fresh all-round.



Deodorises and effectively inhibits bacteria, viruses and pollutants in the air and surfaces (adhered) for a clean and safe environment.

Deodorises unpleasant smells and fabrics, occupying only a minimal space.

The portable and lightweight design makes it ideal for any environment.

Expanding the nanoe[™] world in Japan-24/7, Anywhere, Anytime.

Increasingly adopted in a wide range of industries such as railway, automotive, hotel and hospital industries



Panasonic is committed to the improvement of air quality with nanoe^M technology.




i, trademarks and images of products/services are used in this material under approval by the entities concerned in Japan. (As of May 31¤, 2020)

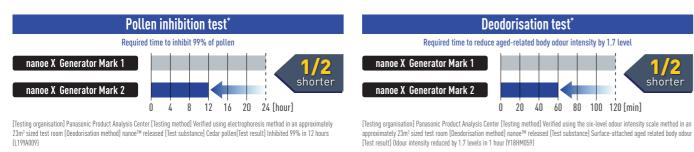
{•nanoe^x

The Development of nanoe[™] technology

nanoe[™] technology development started with the aim of using water's natural tendency to dissolve odour-causing substances. Through continuous improvements on the nanoe[™] device over the years, it now generates 20 times more hydroxyl radicals to ensure the air is purified at all times.



Effectiveness of nanoe X Generator Mark 2 vs nanoe X Generator Mark 1



*Lifespan of hydroxyl radicals contained in water is around 10 minutes, during this time they have the capacity to act against the pollutants. It may require longer to inhibit pollutants effectively, see the tests on effectiveness on nance^M X on airborne and adhesive pollutants.

PREMIUM INVERTER

(3.0HP)





PREMIUM INVERTER (1.0HP- 2.5HP)







DELUXE INVERTER (1.0HP-2.5HP)


Deodorises frequently encountered odours

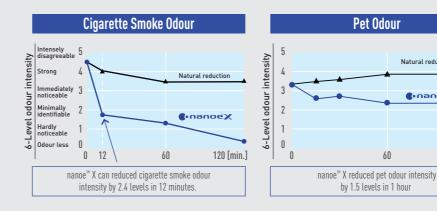
Odour causing substances such as cigarette smoke and garbage are removed to a hardly noticeable level.

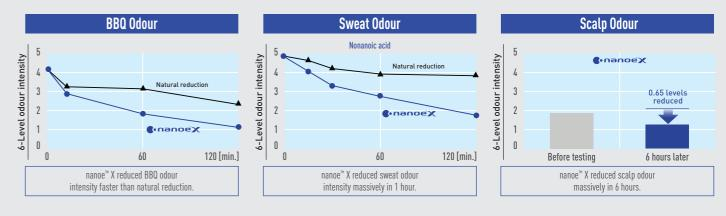


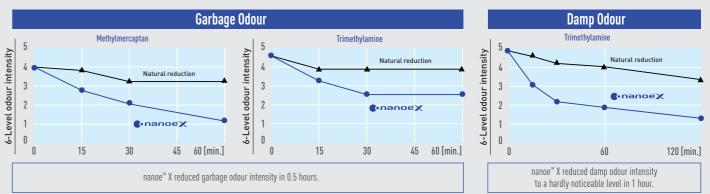
Acts on odour causing substances & deodorises them

nance[™] X particles, which are smaller than steam particles, penetrate into deepest parts of fibres allowing for highly effective deodorisation.



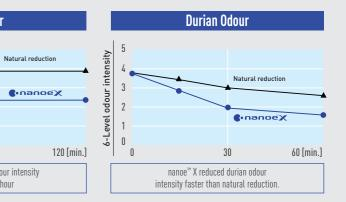












[Repre	Representative evidence]								
	Odours	Result**	Capacity	Time (Hr.)	Testing organisation	Report No.			
	Cigarette smoke odour	Odour intensity reduced by 2.4 levels	Approx. 23m ³	0.2	Panasonic Product Analysis Center	4AA33-160615-N04			
	Pet odour	Odour intensity reduced by 1.5 levels	Approx. 23m ³	1	Panasonic Product Analysis Center	4AA33-160315-A34			
	Durian odour	Odour intensity reduced by 1.0 levels	Approx. 23m ³	0.5	Panasonic Product Analysis Center	1V332-180402-K01			
	BBQ odour	Odour intensity reduced by 1.2 levels	Approx. 23m ³	2	Panasonic Product Analysis Center	4AA33-151221-N01			
-	Sweat odour (Nonanoic acid)	Odour intensity reduced by Approx. 23m ³ 1 Panasonic Product Analysi 1.1 levels	Panasonic Product Analysis Center	Y16HM016					
Adhered	Sweat odour (Hexanoic acid)	Odour intensity reduced by 2.6 levels	Approx. 23m ³	1	Panasonic Product Analysis Center	4AA33-160315-A35			
	Scalp odour (Pillow cover)	Odour intensity reduced by 0.65 levels	Approx. 23m ³	6	[Supervision] Odour and Aroma Design Course, Department Faculty of Informatics, Daido I				
	Garbage odour (Methylmercaptan)	Odour intensity reduced by 1.2 levels	Approx. 23m ³	0.5	Panasonic Product Analysis Center	1V332-18220-K11			
	Garbage odour (Trimethylamine)	Odour intensity reduced by 1.4 levels	Approx. 23m ³	0.5	Panasonic Product Analysis Center	1V332-180220-K12			
	Damp odour (Triethylamine)	Odour intensity reduced by 1.7 levels	Approx. 23m ³	0.5	Panasonic Product Analysis Center	Y16RA002			

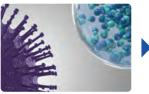
Results may vary based on usage, and seasonal and enviroment variables (temperature and humidity). nanoeTM X and nanoeTM inhibit activity or growth of viruses, but do not prevent infection. Deodorisation effect varies according to the enviroment (temperature and humidity), operation time, odour, and fabric types.



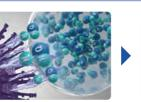
Inhibits activity of airborne, adhered bacteria and viruses

nanoe[™] X inhibits the activity of airborne and adhered bacteria and viruses.

How nanoe[™] X Inhibits Bacteria & Viruses




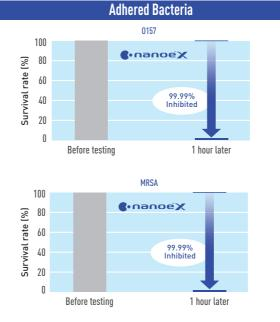
nanoe[™] X reliably reaches virus.



Hydroxyl radicals transform virus proteins.

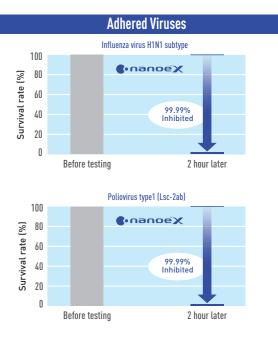






[Representative evidence]

	Bacteria & viruses	Result**	Capacity	Time (Hr.)	Testing organisation	Report No.
Airborne	Virus Bacteriophage ФХ174	99.7% inhibited	Approx. 25m ³	6	Kitasato Research Center for Environmental Science	24_0300_1
Airb	Bacteria Staphylococcus aureus	99.9% inhibited	Approx. 25m ³	4	Kitasato Research Center for Environmental Science	2016_0279
Adhered	Virus Bacteriophage ФХ174	99.8% inhibited	Approx. 25m ³	8	Japan Food Research Laboratories	13001265005-01
Adl	Bacteria Staphylococcus aureus	99.1% inhibited	Approx. 25m ³	8	Japan Food Research Laboratories	13044083003-01
onavirus	SARS-CoV-2	99.9% inhibited	45L	2	Texcell France	1140-01 A1
Adhered Novel Coronavirus	SARS-CoV-2	91.4% inhibited	6.7m³	8	Texcell France	1140-01 C3
Adhered	SARS-CoV-2	99.7% inhibited	6.7m³	24	Texcell France	1140-01 C3
	Influenza virus (H1N1 subtype)	99.9% inhibited	1m ³	2	Kitasato Research Center for Environmental Science	21_0084_1
Adhered virus	Feline calicivirus (Related form of norovirus)	99.9% inhibited	25L	2	Japan Food Research Laboratories	207031493-001
Adhere	Coxackievirus (B6)	99.1% inhibited	45L	2	Kitasato Research Center for Environmental Science	22_0085
	Poliovirus type 1 (Lsc-2ab)	99.7% inhibited	45L	2	Kitasato Research Center for Environmental Science	22_0096
	Bacterium enterohemorrhagic escherichia coli (0157)	99.99% inhibited	45L	1	Japan Food Research Laboratories	208120880-001
	Methicillin-resistant staphylococcus aureus (MRSA)	99.99% inhibited	45L	1	Japan Food Research Laboratories	208120880-002
teria	Staphylococcus aureus	99.99% inhibited	1m ³	24	Kitasato Research Center for Environmental Science	20_0154_2
Adhered bacteria	Bacillus	99.6% inhibited	45L	0.5	Japan Food Research Laboratories	11000924001-01
Adh	Micrococcus	99.9% inhibited	45L	2	Japan Food Research Laboratories	11000924001-02
	Serratia	99.9% inhibited	45L	2	Japan Food Research Laboratories	11000924001-03
	Kocuria	99.9% inhibited	45L	1	Japan Food Research Laboratories	11000922001-01



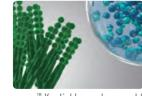


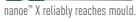
●•nanoe[™]X

Inhibits activity of airborne mould and adhered mould

nanoe[™] X is effective in removing various airborne mould within a room as well as inhibiting the growth of adhered mould.







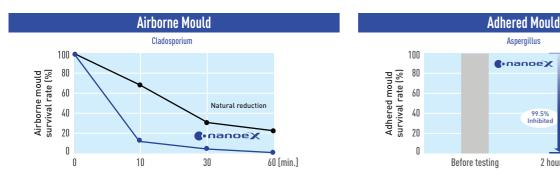
Hydroxyl radicals denature



mould proteins.

Mould activity is inhibited.

2 hour later



[Repr	Representative evidence] ** : Units based on Panasonic standards									
	Mould	Result**	Capacity	Time (Hr.)	Testing organisation	Report No.				
Airborne	Cladosporium	99% inhibited	Approx. 23m ³	1	Japan Food Research Laboratories	205061541-001				
	Alternaria	Inhibited	Approx. 23m ³	8	Japan Food Research Laboratories	18077411001-0201				
	Aspergillus	Inhibited	Approx. 23m ³	8	Japan Food Research Laboratories	17145307001-0801				
	Cladosporium	Inhibited	Approx. 23m ³	8	Japan Food Research Laboratories	17145307001-0901				
	Eurotium	Inhibited	Approx. 23m ³	8	Japan Food Research Laboratories	17145307001-1001				
	Fusarium	Inhibited	Approx. 23m ³	8	Japan Food Research Laboratories	17145307001-1101				
	Mucor	Inhibited	Approx. 23m ³	8	Japan Food Research Laboratories	17145307001-1201				
Adhered	Penicillium	Inhibited	Approx. 23m ³	8	Japan Food Research Laboratories	17145307001-1301				
Adhe	Stachybotrys	Inhibited	Approx. 23m ³	8	Japan Food Research Laboratories	17145307001-1401				
	Aspergillus	99.5% inhibited	45L	8	Japan Food Research Laboratories	11038081001-02				
	Penicillium	99.5% inhibited	45L	4	Japan Food Research Laboratories	11028760001-01				
	Fusarium	99.9% inhibited	45L	4	Japan Food Research Laboratories	11018692001-02				
	Eurotium	99.9% inhibited	45L	8	Kitasato Research Center for Environmental Science	22_0455				
	Mucor	99.9% inhibited	45L	8	Japan Food Research Laboratories	11038080001-01				
	Stachybotrys	99.9% inhibited	45L	8	Kitasato Research Center for Environmental Science	22_0455				
	Alternaria	99.9% inhibited	45L	16	Japan Food Research Laboratories	11038082001-01				

Results may vary based on usage, and seasonal and enviroment variables (temperature and humidity). nanoeTM X and nanoeTM inhibit activity or growth of viruses, but do not prevent infection.



In addition to allergens from sources such as dog / cat dander, mite faeces / carcasses, and airborne mould, other major allergens are also inhibited.



[Representative evidence]

	Allergens	Result**	Capacity	Time (Hr.)	Testing organisation	Report No.
Mites	Dermatophagoides pteronyssinus	Inhibited	Approx. 23m ³	24	Panasonic Product Analysis Center	4AA33-160615-F01
Mit	Dermatophagoides farinae	Inhibited	Approx. 23m ³	24	Panasonic Product Analysis Center	4AA33-170301-F15
	Alternaria (Sooty moulds)	Inhibited	Approx. 23m ³	24	Panasonic Product Analysis Center	
Mould	Aspergillus (Aspergillus genus)	Inhibited	Approx. 23m ³	24	Panasonic Product Analysis Center	4AA33-160615-F02
Mo	Candida	Inhibited	Approx. 23m ³	24	Panasonic Product Analysis Center	- 4AA35-100015-F02
	Malassezia	Inhibited	Approx. 23m ³	24	Panasonic Product Analysis Center	
ect	Cockroach	Inhibited	Approx. 23m ³	24	Panasonic Product Analysis Center	4AA33-160615-F03
Insect	Moth	Inhibited	Approx. 23m ³	24	Fallasunic Fluudet Analysis Center	4AA35-100013-F03
nal	Dog (dander)	Inhibited	Approx. 23m ³	24	Panasonic Product Analysis Center	4AA33-160620-F01
Animal	Cat (dander)	Inhibited	Approx. 23m ³	24	ranasum, riuuuti Allatysis teintei	4AA33-100020-F01

Results may vary based on usage, and seasonal and enviroment variables (temperature and humidity). nanceTM X and nanceTM inhibit activity or growth of viruses, but do not prevent infection.



Inhibits pollens globally all year round

nanoe[™] X is effective in inhibiting a variety of pollens globally all year round. The inhibition effect has been confirmed for the 13 varieties of pollens, including those found in Europe and North America.





nanoe[™] X reliably reaches pollen.



allergen proteins.



Hydroxyl radicals denature pollen proteins.

Pollen is inhibited.

[Representative evidence]					** : Units based on Panasonic standards	
Pollen Allergens	Result**	Capacity	Time (Hr.)	Testing organisation	Report No.	
Cedar	97% inhibited	Approx. 23m ³	8	Panasonic Product Analysis Center	4AA33-151001-F01	
Cypress	Inhibited	Approx. 23m ³	24			
Orchard grass	Inhibited	Approx. 23m ³	24	Panasonic Product Analysis Center	4AA33-151028-F01	
Ragweed	Inhibited	Approx. 23m ³	24			
Alnus japonica	Inhibited	Approx. 23m ³	24		4AA33-160601-F01	
Japanese white birch	Inhibited	Approx. 23m ³	24	Panasonic Product Analysis Center		
Artemisia	Inhibited	Approx. 23m ³	24			
Olive	Inhibited	Approx. 23m ³	24			
Juniper	Inhibited	Approx. 23m ³	24	Panasonic Product Analysis Center	4AA33-160601-E02	
Casuarina	Inhibited	Approx. 23m ³	24		4A433-100001-F02	
Miscanthus	Inhibited	Approx. 23m ³	24			
Timothy grass	Inhibited	Approx. 23m ³	24	Panasonic Product Analysis Center	4AA33-160701-F01	
Humulus japonicus	Inhibited	Approx. 23m ³	24	Panasonic Product Analysis Center	1V332-180301-F01	


Results may vary based on usage, and seasonal and enviroment variables (temperature and humidity). nanoe[™] X and nanoe[™] inhibit activity or growth of viruses, but do not prevent infection.


(•nanoe[®]X

Inhibition of hazardous substances known to be found in PM2.5

Breakdown effects of aromatic carboxylic acid (benzoic acid) and paraffin (hexadecane), harmful substances, have been verified.

How nanoe[™] X **Inhibits Hazardous Substances**




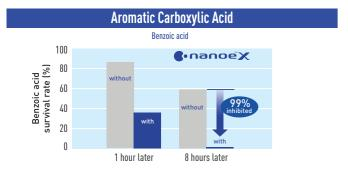


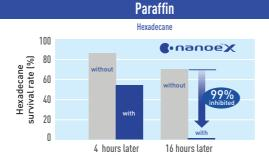
nanoe™ X reliably reaches hazardous substance.



Hydroxyl radicals denature hazardous substances proteins.







[Representative evidence]

	Hazardous substances	Result**	Capacity	Time (Hr.)	Testing organisation	Report No.
Pollutants	Paraffin (Hexadecane)	99% inhibited	Approx. 23m ³	16	Panasonic Product Analysis Center	Y17NF089
Pollu	Aromatic carboxylic acid (Benzoic acid)	99% inhibited	Approx. 23m ³	8	Panasonic Product Analysis Center	Y17NF096
	Benz [a] anthracena (BaA)	78% inhibited	36L	8	Panasonic Product Analysis Center	Y13NF141
-	Benzo [b] fluoranthene (BbF)	79% inhibited	36L	8	Panasonic Product Analysis Center	Y13NF142
Carcinogen	Benzo [a] pyrene (BaP)	97% inhibited	36L	8	Panasonic Product Analysis Center	Y13NF143
Ca	Indeno [1,2,3-cd] pyrene (IcP)	97% inhibited	36L	8	Panasonic Product Analysis Center	Y13NF144
	Dibenzo [a,h] anthracene (Dha)	81% inhibited	36L	8	Panasonic Product Analysis Center	Y13NF145

Results may vary based on usage, and seasonal and enviroment variables (temperature and humidity). nanoe™ X and nanoe™ inhibit activity or growth of viruses, but do not prevent infection.



Moisturised skin, straighter & sleeker hair

nanoe[™] X combines with natural sebum to coat the skin, leading to smooth, well-hydrated skin. Furthermore, the abundant moisture found in nanoe[™] X hydrates the hair, contributing to straighter, sleeker hair.

> nanoe™ X achieved an improvement in skin moisture content equivalent to a 20 percentage point increase in environmental humidity.

[Representative evidence]

Skin and hair	Result**	Capacity	Time (Hr.)	Testing organisation	Report No.
Skin	Effective	Approx. 34m ³	1	Panasonic Product Analysis Center	USG-KT-14K-012-TM
JKIII	Effective	Standard household	28 days	FCG Research Institute, Inc.	19104
Hair	Effective	Approx. 46m ³	8 Hr. × 15 days	Panasonic Product Analysis Center	USD-KS-15S-009-TM

Results may vary based on usage, and seasonal and enviroment variables (temperature and humidity), nanoe[™] X and nanoe[™] inhibit activity or growth of viruses, but do not prevent infection.

-

And a state of the -

There are a second

Singapore Temasek Polytechnic

Test reports of nanoe[™] X

The effects of nanoe[™] X have been proven through experiment tests conducted by institute and laboratory. It has also been verified by the relevant authority.



1000
-
-
4200
- 10000000
The .
ille -
Con service
-

Indonesia PT. Anugrah Analisis Sempurna

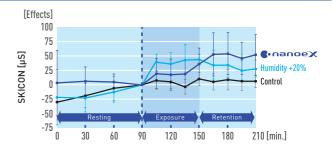
Malaysia SIRIM Berhad

62

Contraction Technical Explanation

** : Units based on Panasonic standards









Vietnam Pasteur Institute



Thailand King Mongkut`s University of Technology Thonburi



Inside Cleaning

How inside cleaning works



First, the air conditioner has to be switched off.

Remark: Main power must be switched on for the entire duration.

2 nanoe[™] X runs on Fan Operation



nance[™] X device applies high voltage to the moisture collected in the air to produce water particles that contain hydroxyl radicals.

The indoor unit will automatically run on Fan Operation for 2.5 hours during the inside cleaning process. The flap will open slightly, allowing airflow to circulate the hydroxyl radicals and perform inside cleaning within the air conditioning unit.

3 Effective inhibition with hydroxyl radicals from nanoe[™] X Inside Cleaning*



Substance Name	Target Parts	Result	Capacity	Time (Hr.)	Testing Organisation	Report No.
	Filter	99% inhibited [compared to non-operation]	42.8m ³	2.5	Protectea,Ltd	PR190803
Bacteria Eschelichia coli NBRC3301	Eschelichia coli Heat exchanger fin	99% inhibited [compared to non-operation]	42.8m ³	2.5	Protectea,Ltd	PR190803
	Air outlet	99% inhibited [compared to non-operation]	42.8m ³	2.5	Protectea,Ltd	PR191102
	Filter	99% inhibited [compared to non-operation]	42.8m ³	2.5	Protectea,Ltd	PR190803
Virus Eschelichia coli Phage QB NBRC20012	Heat exchanger fin	99% inhibited [compared to non-operation]	42.8m ³	2.5	Protectea,Ltd	PR190803
	Air outlet	99% inhibited [compared to non-operation]	42.8m³	2.5	Protectea,Ltd	PR191102

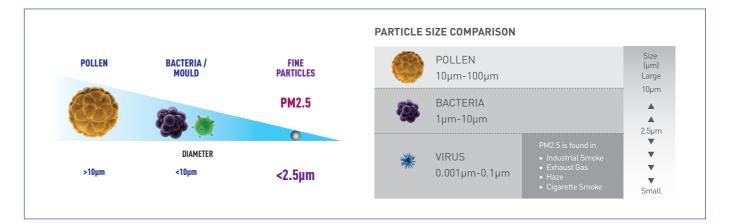
* Applicable to PREMIUM INVERTER (1.0HP-2.5HP) and DELUXE INVERTER only.





What is PM2.5?

"Particulate matter," also known as PM is made up of a number of components including extremely small particles and liquid droplets. Sized at less than 2.5 micrometers (PM2.5), these particles are said to pose health problems as they can easily enter our lungs.



Sources of PM2.5

PM2.5 can be found suspended in the air, including dust, dirt, smoke and liquid droplets. These fine particles come from man-made sources such as the combustion of fossil fuels, open burning and industrial processes as well as natural ones, which include sea sprays and dust carried by strong winds.



PM2.5 Removal Efficiency Based On Time



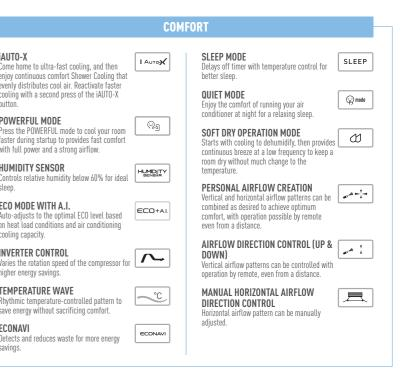
[Representative evidence]

	Substances name	Result**	Capacity	Time (Hr.)	Testing organisation	Report No.
Airborne	Cigarette smoke [as PM2.5]	Removed by 99% [compared to the initial concentration]	23m ³	202 mins.	FCG Research Institute, Inc.	25034

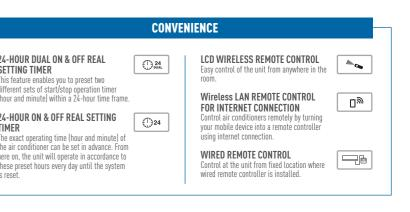


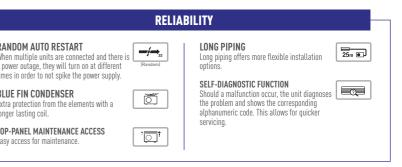
				WALL	-MOUNTED)					
Split Type	PREMIUM INVERTER			DELUXE INVERTER		STANDARD INVERTER		STANDARD Non-Inverter		INVERTER MULTI-SPLIT	
Cooling Models	CS-XU9XKQ CS-XU12XKQ	CS-XU18XKQ CS-XU24XKQ	CS-XU30VKQ	CS-XPU9WKQ CS-XPU12WKQ CS-XPU18WKQ	CS-XPU24XKQ	CS-PU9WKQ CS-PU12WKQ CS-PU18WKQ	CS-PU24XKQ	CS-PN9XKQ CS-PN12XKQ	CS-PN18XKQ CS-PN24XKQ	CS-S9TKZW CS-S12TKZW	CS-S18TKZW CS-S24TKZW
			_	-	-	-					
					COMFORT						
X-DTUAI 🗙	•	•	•								
Powerful Mode				•	•	•	•	•	•	•	•
Humidity Sensor	•	•									
D+AL ECO Mode with A.I.	•	•		•	•	•	•				
Inverter Control	•	•	•	•	•	•	•			•	•
EEP SLEEP	•	•	•	•	•	•	•	•	•	•	•
mode Quiet Mode	•	•	•	•	•	•	•	•	•	•	•
Soft Dry Operation Mode	•	•	•	•	•	•	•	•	•	•	•
← → Personal Airflow Creation	•	•	•		•					•	•
Airflow Direction Control				•		•	•	•	•		
Manual Horizontal Airflow Direction Control				•		•	•	•	•		
ECONAVI										•	•
C Temperature Wave										•	•
					CLEANER AIR						
nanoe ⁷⁴ X	(Mark 2)	(Mark 2)	(Mark 1)	(Mark 1)	(Mark 1)						
nanoe-G	•	•	•	•	•					•	•
Odour-Removing Function	•	•	•	•	•	•	•	•	•	•	•
Removable, Washable Panel	•	•	•	•	•	•	•	•	•	•	•
				(CONVENIENCE						
24-Hour Dual ON & OFF Real Setting Timer	•	•	•	•	•	•	•			•	•
24-Hour ON & OFF Real Setting Timer								•	•		
LCD Wireless Remote Control	•	•	•	•	•	•	•	•	•	•	•
Wireless LAN Remote Control For Internet Connection	(Built-in)	(Built-in)	(Optional)	(Optional)	(Optional)	(Optional)	(Optional)			(Optional)	(Optional)
Wired Remote Control	(Optional)	(Optional)	(Optional)	(Optional)	(Optional)	(Optional)	(Optional)			(Optional)	(Optional)
					RELIABILITY						
Random Auto Restart (32 Restart Patterns)	•	•	•	•	•	•	•	•	•	•	•
Blue Fin Condenser	•	•	•	•	•	•	•	•	•	•	•
Long Piping (Numbers indicate the maximum pipe length)	20m	30m	30m	20m (XPU9/12) 30m (XPU18)	30m	20m (PU9/12) 30m (PU18)	30m	20m	30m	refer pg46	refer pg46
Top-Panel Maintenance Access	•	•	•	•	•	•	•	•	•	•	•
Self-Diagnostic Function	•	•	•	•	•	•	•			•	•

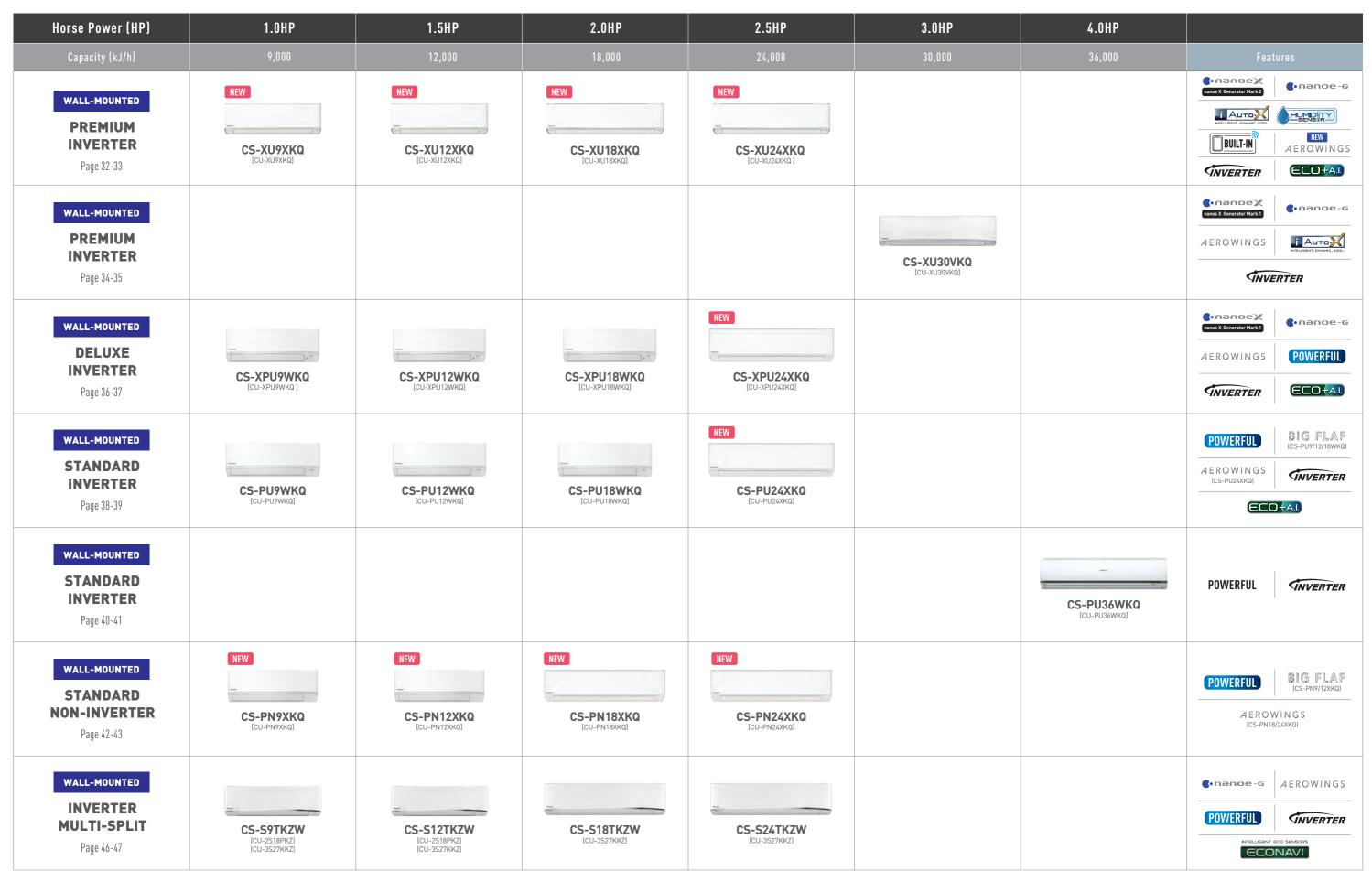
66











(): Outdoor Unit Cooling Models

